

Best Practice Operational Guidelines for Automated Border Control (ABC) Systems

Research and Development Unit

Last reviewed on 31/08/2012

Version 2.0 Status: APPROVED



European Agency for the Management of Operational Cooperation at the External Borders of the Member States of the European Union www.frontex.europa.eu Rondo ONZ 1, 00-124 Warsaw, Poland Tel. +48 22 205 95 00 Fax +48 22 205 95 01

TABLE OF CONTENTS				
LEGAL NOTICE				
ALL RIGHTS RESERVED				
ACKNOWLEDGEMENTS				
ABOUT FRONTEX RESEARCH AND DEVELOPMENT UNIT				
ACRONYMS AND ABBREVIATIONS				
GLOSSARY				
PREAMBLE	1			
EXECUTIVE SUMMARY 1				
TERMINOLOGY	1			
 INTRODUCTION Purpose and Audience Scope and Methodology About Best Practices and Guidelines How to Read This Document 	1 1 1 1 1			
 2. General Overview of ABC systems 2.1. Concept 2.2. Main Functions and Features 2.3. Advantages of Automation 	2 2 2 2			
3. OPERATIONAL CONSIDERATIONS FOR AUTOMATED BORDER CONTROL	2			
 3.1. Overview of the Border Checks Process 3.2. General Process Flow 3.3. Operational Requirements 3.4. Functional Requirements 	2 2 2 2			
 3.4.1. Checking the document authenticity/validity 3.4.2. Identity verification 3.5.1. Implementation of ABC system 3.5.1. Decision making process 	25 26 2 26			
 3.5.1. Decision making process 3.5.2. Equivalence of performance 3.5.3. Cooperation with third parties 3.6. Deployment of ABC system 	26 32 33 3			
3.6.1. Topologies of ABC system3.6.2. Physical infrastructure: arrangement of the e-Gates and the monitoring and control station	33 37			

	3.6.3.	Environmental factors	37	
	3.6.4.	Integration in the host environment	38	
	3.6.5.	Flexibility to accommodate changes	38	
3.7.	3.7. Personnel management and ABC systems			
	3.7.1.	Roles and Tasks of Personnel	41	
	3.7.2.	Training of Personnel	43	
3.8.			44	
5.0.	5 1			
	3.8.1.	System malfunctioning	44	
	3.8.2.	e-Gates out of service	44	
	3.8.3.	Tailgating	44	
	3.8.4.	Minors	44	
	3.8.5.	Travellers with disabilities	45	
	3.8.6.	Trespassing	45	
	3.8.7.	Non-EU citizens	45	
	3.8.8.	e-Passport is wrongly placed into the reader	45	
	3.8.9.	Non-cooperative behaviour at the e-Gate	45	
	3.8.10.	Anomalies in chips	45	
	3.8.11.	Database hit	46	
	3.8.12.	Failed biometric verification	46	
	3.8.13.	Wrong or no security features on the biographical data page	46	
3.9. Quality Control and Statistics46				
4.	TRAV	ELLER EXPERIENCE	47	
4.1.		eness and Education before the e-Gate	47	
4.1.				
	4.1.1.	Key messages to be transmitted	48	
	4.1.2.	Delivery methods	48	
	4.1.3.	Need for standard signs, instructions and logos	49	
4.2. Running a User Friendly Service at the e-Gate				
	4.2.1.	Instructions at the e-Gate	50	
	4.2.2.	Effectiveness of delivery methods	51	
	4.2.3.	Managing traveller flow	52	
	4.2.4.	Learning by observation	52	
	4.2.5.	Traveller interaction with the e-Gates	53	
	4.2.6.	Multiple languages	53	
	4.2.7.	Human support at the e-Gate	54	
4.3.	User	Friendly design of the e- Gate	54	
	4.3.1.	System design	54	
	4.3.2.	Attractiveness and safety	54	
	4.3.3.	Ergonomics	55	
4.4.		cy and Data Protection	55	
ANNEX 1: REFERENCES 56				
AN	NEX 2:	OPERATIONAL AND PLANNED ABC SYSTEMS IN THE		
EU/SCHENGEN AREA 58				

LEGAL NOTICE

The contents of this publication do not necessarily reflect the official opinions of any institution or body of the European Union. Neither Frontex nor any person or company acting on behalf of Frontex is responsible for the use that may be made of the information contained in this report.

ALL RIGHTS RESERVED

No part of this publication may be reproduced in any form or by any means electronic or mechanical, including photocopying, recording or by any information storage retrieval system, without permission in writing from the copyright holder.

Before using the Frontex Best Practice Operational Guidelines for Automated Border Control (ABC) Systems:

1. Please contact the Frontex Research & Development Unit in order to get the latest version of the guidelines and support for using them in your document.

In the introductory part of the document:

- 2. Include a brief text declaring that Frontex ABC guidelines have been used in the document. Mention explicitly which sections in the document are (totally or partially) based on these.
- 3. Explain briefly why Frontex ABC guidelines have been used in the document, and in case of total or partial use of particular sections, explicitly state why these sections are copied in full and what the added value is. Provide some background about how using Frontex guidelines best serves the purposes of the document.
- 4. Briefly mention that Frontex guidelines is the result of a collaborative effort among EU member states (coordinated by Frontex) who at the time of writing have an operational or piloting ABC system in place.

In the body of the document:

5. In those parts of the document based on Frontex guidelines, make a reference to the Frontex document (see references below).

In the references section:

- 6. Include a proper reference to the Frontex ABC guidelines document (title, version and issuing date, ISBN reference, plus a download link to the Frontex web page hosting the latest version)
- 7. Include Frontex Research & Development Unit contact data at the end of the document

Frontex RDU contact data:

Rasa Karbauskaite

Research and Development Unit Capacity Building Division Frontex Rondo ONZ 1, 00-124 Warsaw, Poland Tel: +48 22 205 96 25 Fax: +48 22 205 95 01

Ignacio Zozaya

Research and Development Unit Capacity Building Division Frontex Rondo ONZ 1, 00-124 Warsaw, Poland Tel: +48 22 205 95 70 Fax: +48 22 205 95 01

ACKNOWLEDGEMENTS¹

This report was prepared by the Research and Development Unit (RDU) of Frontex in close collaboration with experts from a number of EU Member States which, at the time of writing, were operating or testing an ABC system at a number of border crossing points of the European Union. Frontex would like to particularly acknowledge the work of the following persons, who participated in the Working Group on Automated Border Controls:

- Finland: Alapelto Pentti, Max Janzon and Pasi Nokelainen (Finnish Border Guard).
- France: Dominique Gatinet (French Secure Documents Agency), Laurent Mucchielli (Border Police).
- Germany: Markus Nuppeney (Federal Office for Information Security) and Maik Rudolf (Federal Police).
- Netherlands: Yvonne Bakker, Kier-co Gerritsen, Joost van Aalst (Ministry of Justice), and Rijck van de Kuil (Royal Netherlands Marechaussee).
- Portugal: Paula Maria Azevedo Cristina and Maria Conceição Bértolo (Immigration and Border Service).
- Spain: Javier Núñez Alonso (Spanish National Police) and Ángel L. Puebla (Spanish National Police).
- United Kingdom: Andrew Clayton, Daniel Soutar and Glen Wimbury (UK Border Agency).

In addition, the following staff from the Frontex RDU participated in the drafting and editing process: María Duro Mansilla, Rasa Karbauskaite, Gustav Soederlind and Ignacio Zozaya.

Frontex is also grateful to other stakeholders who contributed to the review process.

ABOUT FRONTEX RESEARCH AND DEVELOPMENT UNIT

The mission of Frontex is to facilitate and render more effective the application of existing and future European Union measures relating to the management of external borders, in particular the Schengen Borders Code. As such, the Agency is to play a key role in analysing and defining the capability needs in border control and in supporting the Member States in development of these capabilities. Frontex also provides qualified expertise to support the EU policy development process in the area of border control.

The core objective of the Capacity Building Division is to drive process of harmonisation and standardisation, promoting greater interoperability. As part of the Capacity Building Division at Frontex, RDU is tasked to develop best practices and procedures, both technical and operational, for border control. RDU proactively monitors and participates in the development of research relevant for the control and surveillance of external borders and keeps the Member States and the European Commission informed concerning technological innovations in the field of border control. In particular, one of RDU main areas of work is the exploration of the potential offered by new border management technologies to meet the dual objective of enhancing security while facilitating travel.

¹ Member States' experts and Frontex staff have been acknowledged in alphabetical order according to the first letter of their surnames.

ACRONYMS AND ABBREVIATIONS

ABC	Automated Border Control
BCP	Border Crossing Point
BPG	Best Practice Guidelines
BPOG	Best Practice Operational Guidelines
BPTG	Best Practice Technical Guidelines
CBA	Cost Benefit Analysis
CCTV	Closed Circuit Television
e-MRTD	Electronic Machine Readable Travel Document
EasyPASS	Automated Border Control System in Germany
EU	European Union
EU/EEA/CH	European Union/European Economic Area/ Switzerland
FAR	False accept rate
FRR	False reject rate
FoM	Figure of Merit
ICAO	International Civil Aviation Organization
IR	Infra Red
ISO	International Organization for Standardization
ITIL	Information Technology Infrastructure Library
MMI	Man Machine Interface
MRTD	Machine Readable Travel Document
MRZ	Machine Readable Zone
MS	EU Member State
No-Q	Automated Border Control system in Netherlands
PKI	Public Key Infrastructure
RF	Radio Frequency
RTP	Registered Traveller Programme
SLA	Service Level Agreement
TCN	Third Country Nationals
UV	Ultra Violet
WG	Working Group

GLOSSARY²

Active Authentication (AA): Explicit authentication of the chip. Active authentication requires processing capabilities of the e-MRTD's chip. The active authentication mechanism ensures that the chip has not been substituted, by means of a challenge-response protocol between the inspection system and the e-MRTD's chip. See also *"Passive Authentication"*.

Assisting Personnel: Border guard officer(s) who are responsible for handling the exceptions that occur at an ABC system, redirect travellers as required (for example, to second line checks), and assist them on specific situations. Assisting personnel work in close co-operation with the operator of the e-Gates.

Automated Border Control (ABC) system: An automated system which authenticates the e-MRTD, establishes that the passenger is the rightful holder of the document, queries border control records and automatically determines eligibility for border crossing according to predefined rules.

Basic Access Control (BAC): Challenge-response protocol where a machine (RF) reader must create a symmetric key in order to read the CONTACTLESS chip by hashing the data scanned from the MRZ. See also *"Extended Access Control (EAC)"*.

Biometric Capture: The process of taking a biometric sample from the user.

Biometric Verification: The process of confirming the identity of the holder of an e-MRTD by the measurement and validation of one or more unique properties of the holder's person.

Border Checks: The checks carried out at border crossing points, to ensure that persons, including their means of transport and the objects in their possession, may be authorized to enter the territory of the Member States or authorized to leave it. See also *"Border Crossing Point (BCP)"*.

Border Crossing Point (BCP): Any crossing-point authorized by the competent authorities for the crossing of external borders.

Border Guard: Any public official assigned, in accordance with national law, to a border crossing point or along the border or the immediate vicinity of that border who carries out, in accordance with the Schengen Borders Code and national law, border control tasks.

Border Management Authority: Any public law enforcement institution which, in accordance with national law, is responsible for border control.

Certificate: An electronic document establishing a digital identity by combining the identity name or identifier with the public key of the identity, a validity period and an electronic signature by a third party.

Certificate Revocation List (CRL): A list enumerating certificates whose validity is compromised along with the reasons for revocation.

Change Management: Within the context of the present Best Practice Guidelines, the term refers to the strategies adopted by the border management authority to deal in a constructive way with the uncertainty associated to the introduction of new border control technologies. The aim is to promote the development among the staff of new attitudes and behaviour that

² The definitions including in this section are based on a number of relevant glossaries and dictionaries, namely the European Migration Network Glossary, the ICAO MRTD Glossary, the OECD Glossary of statistical terms, and the Oxford Language Dictionary. Other sources of definitions are the European Commission "Communication on Smart Borders"; the European Union "Schengen Borders Code"; the Federal Office for Information Security of Germany "Defect List: Technical Guideline TR-03129"; and ICAO "Doc 9303 Machine Readable Travel Documents", "Guidelines on electronic - Machine Readable Travel Documents & Passenger Facilitation" and its "Primer on the ICAO PKD Directory" (for further details see reference list in Annex I). Finally, a number of definitions have been devised and agreed by the Frontex Working Group on Automated Border Controls.

are instrumental to the introduction of the new processes required for the operation of those technologies (i.e. the ABC system).

Cost Benefit Analysis: Technique for deciding whether to make a change. As its name suggests, it compares the values of all benefits from the action under consideration and the costs associated with it.

Customer Service Personnel: Within the context of the present Best Practice Guidelines, the term refers to the staff of the port operator which is tasked with providing guidance, advice and assistance to travellers in using the ABC system. Some Member States use the term "hosts" to refer to such personnel.

Database: An application storing a structured set of data and allowing for the management and retrieval of such data. For example, the Schengen Information System (SIS) is a joint information system that enables the competent authorities in each Member State of the Schengen area, by means of an automated search procedure, to have access to alerts on persons and property for the purposes of border checks and other police and customs checks carried out within the country in accordance with national law and, for some specific categories of alerts (those defined in Article 96 of the Schengen Convention), for the purposes of issuing visas, residence permits and the administration of legislation on aliens in the context of the application of the provisions of the Schengen Convention relating to the movement of persons. See also "Schengen area" and "Watch List".

Database Hit: An instance of identifying an item of data which matches the requirements of a search. See also *"Database" and "Watch List"*.

Defect: A production error affecting a large number of documents. The withdrawal of already issued documents is impractical or even impossible if the detected defect is contained in foreign documents.

Defect List: A signed list to handle defects. Defects are identified by the Document Signer Certificate(s) used to produce defect documents. Defect Lists are thus errata that not only inform about defects but also provide corrigenda to fix the error where possible. See also "Defect".

MRTD: Machine Readable Travel Document (e.g. passport, visa). Official document, conforming with the specifications contained in Doc 9303, issued by a State or organization which is used by the holder for international travel (e.g. passport, visa, MRtd) and which contains mandatory visual (eye readable) data and a separate mandatory data summary in a format which is capable of being read by machine.

e-Gate: One of the components of an ABC system, consisting of a physical barrier operated by electronic means.

e-ID: An electronically enabled card used as an identity document.

e-Passport : A machine readable passport (MRP) containing a Contactless Integrated Circuit (IC) chip within which is stored data from the MRP data page, a biometric measure of the passport holder, and a security object to protect the data with PKI cryptographic technology, and which conforms to the specifications of ICAO Doc 9303, Part 1.

EU citizen: Any person having the nationality of an EU Member State, within the meaning of Article 20(1) of the Treaty on the Functioning of the European Union. See also *"Persons enjoying the Community right to free movement"* and *"Freedom of Movement (Right to)"*.

Extended Access Control (EAC): Protection mechanism for additional biometrics included in the e-MRTD. The mechanism will include State's internal specifications or the bilateral agreed specifications between States sharing this information. See also "Basic Access Control (BAC)".

Failure to Capture: The failure of a biometric system to obtain the necessary biometric to enroll a person.

False Accept Rate (FAR): The probability that a biometric system will incorrectly identify an individual or will fail to reject an impostor. The rate given normally assumes passive impostor attempts. The false acceptance rate may be estimated as FAR = NFA / NIIA or FAR = NFA / NIVA where FAR is the false acceptance rate, NFA is the number of false acceptances, NIIA is the number of impostor identification attempts, and NIVA is the number of impostor verification attempts.

False Reject Rate (FRR): The probability that a biometric system will fail to identify an enrollee or verify the legitimate claimed identity of an enrollee. The false rejection rate may be estimated as follows: FRR = NFR / NEIA or FRR = NFR / NEVA where FRR is the false rejection rate, NFR is the number of false rejections, NEIA is the number of enrollee identification attempts, and NEVA is the number of enrollee verification attempts. This estimate assumes that the enrollee identification/verification attempts are representative of those for the whole population of enrollees. The false rejection rate normally excludes "failure to acquire" error.

First Line Check: See "Second Line Check".

Freedom of Movement (Right to): A fundamental right of every citizen of an EU Member State or another European Economic Area (EEA) State or Switzerland to freely move, reside and work within the territory of these States. See also *"EU citizen"* and *"Persons enjoying the Community right to free movement"*.

Impostor: A person who applies for and obtains a document by assuming a false name and identity, or a person who alters his physical appearance to represent himself as another person for the purpose of using that person's document.

Integrated Two-Step Process: One of the possible topologies of ABC systems. In an ABC system designed as an integrated two-step process the traveller initiates the verification of the document and of the traveller's eligibility to use the system at the first stage, and then if successful moves to a second stage where a biometric match and other applicable checks are carried out. This topology is invariably implemented by using a mantrap e-Gate. See also *"One Step Process"* and *"Segregated Two-Step Process"*.

Interoperability: The ability of several independent systems or sub-system components to work together.

Machine Readable Zone (MRZ): The area on a passport containing two lines of data (three lines on a visa) that are printed using a standard format and font. See also "Visual Inspection Zone (VIZ)".

Member State: A country which is member of the European Union. Within the context of the present Best Practice Guidelines, the term also applies to those countries that, not being EU members, take part in the Schengen area. See also *"Schengen area"*.

Monte Carlo Method: The Monte Carlo method for autocorrection is an automatic correction method in which the corrected data value is randomly chosen on the basis of a previously supplied probability distribution for this data item. The method employs computer algorithms for generating pseudo-random variables with the given probability distribution.

Multibiometrics: Refers to the combination of information from two or more biometric measurements. It is also known as "Fusion" and "Multimodal biometrics".

One-Step Process: One of the possible topologies of ABC systems. An ABC system designed as a one-step process combines the verification of the traveller and the traveller's secure passage through the border. This design allows the traveller to complete the whole transaction in one single process without the need to move to another stage. It usually takes the form of a mantrap e-Gate. See also "Integrated Two-Step Process" and "Segregated Two-Step Process".

Operator: The border guard officer responsible for the remote monitoring and control of the ABC system. The tasks performed by the operator typically include: a) monitor the user

interface of the application; b) react upon any notification given by the application; c) manage exceptions and make decisions about them; d) communicate with the assisting personnel for the handling of exceptions at the e-Gates; e) monitor and profile travellers queuing in the ABC line and using the e-Gates looking for suspicious behaviour in travellers; and, f) communicate with the border guards responsible for second line checks whenever their service is needed. See also "Assisting Personnel".

Passive Authentication (PA): Verification mechanism used to check if the data on the RF chip of an e-MRTD is authentic and unforged by tracing it back to the Country Signer Certificate Authority (CSCA) certificate of the issuing country. See also *"Active Authentication"*.

Persons enjoying the Community right of free movement: According to Article 2(5) of the Schengen Borders Code these are: a) Union citizens within the meaning of Article 20(1) of the Treaty on the Functioning of the European Union and third country nationals who are members of the family of a Union citizen exercising his or her right to free movement to whom Directive 2004/38/EC of the European Parliament and of the Council of 29 April 2004 on the right of citizens of the Union and their family members to move and reside freely within the territory of the Member States; and b) Third country nationals and their family members, whatever their nationality, who, under agreements between the Community and its Member States, on the one hand and those third countries, on the other hand, enjoy rights of free movement equivalent to those of Union citizens. See also "Freedom of movement (Right to)" and "Persons enjoying the Community right to free movement".

Port Operator: Also known as "Port Authority". The public institution and/or private company which operates the port facility, either at air or sea borders.

Public Key Directory (PKD): A broker service that publishes certificates and revocation lists for download.

Registered Traveller Programme (RTP): A scheme aiming to facilitate border crossing for frequent, pre-vetted and pre-screened travellers, often making use of ABC systems.

Registered Traveller: See also "Registered Traveller Programme".

Schengen Area: An area without internal border control encompassing 26 European countries, including all EU Member States except Bulgaria, Cyprus, Ireland, Romania and the United Kingdom, as well as four non EU countries, namely Iceland, Lichtenstein, Norway and Switzerland. It takes its name from the Schengen Agreement signed in Schengen, Luxembourg, in 1985; this agreement was later incorporated into the EU legal framework by the 1997 Treaty of Amsterdam.

Second Line Check: A further check which may be carried out in a special location away from the location at which all travellers are checked (first line).

Segregated Two-Step Process: One of the possible topologies of ABC systems. In an ABC system designed as a Segregated Two-Step Process the process of traveller verification and of passage through the border control are completely separated. The traveller verifies at the first stage, a tactical biometric is captured or a token is issued, and then the traveller proceeds to the second stage where the tactical biometric or token is checked to allow exit. It typically takes the form of a kiosk for verification of the document and the holder, while border passage occurs at an e-Gate. See also *"One-Step Process"* and *"Segregated Two-Step Process"*.

Service Level Agreement (SLA): A part of a service contract where the level of service is formally defined. SLAs record a common understanding about services, priorities, responsibilities, guarantees, and warranties of the services provided.

Third Country National: Any person who is not an EU citizen within the meaning of Article 20(1) of the Treaty on the Functioning of the European Union and who is not a person enjoying the Union right to freedom of movement, as defined in Article 2(5) of the Schengen Borders Code. See also *"EU citizen"* and *"Persons enjoying the Community right of free movement"*.

Topology: The way in which the constituent parts of a system are interrelated or arranged.

Visual Inspection Zone (VIZ): Those portions of the MRTD (data page in the case of an e-Passport) designed for visual inspection, i.e. front and back (where applicable), not defined as the MRZ. See also *"Machine Readable Zone (MRZ)"*.

Watch List: A list of individuals, groups, or items that require close surveillance. See also "Database" and "Database Hit".

PREAMBLE

Despite economic uncertainties, traveller's traffic at the EU airports rose 4.8 per cent in 2011 compared to 2010 levels. This trend is predicted to continue over the next 20 years, with global traffic growing some 6 per cent annually.³ At the policy level, facilitating access to Europe in a globalised world constitutes one of the strategic goals of the European Union for the further development of the area of freedom, security and justice.⁴ The aim is to continue easing access to the Union's territory for those having a legitimate interest, while at the same guaranteeing high level of security for EU citizens.

Yet, as traveller numbers continue to rise, it can be expected that the current infrastructure at international border crossing points will have greater difficulties in dealing with increased throughput. The dual objective of facilitating travel and maintaining security requires of the introduction of new approaches and innovative solutions to border management. The installation of Automated Border Control (ABC) systems at a number of European airports constitutes an integral part of this effort.

While the rollout of ABC systems has expanded over recent years, it has so far taken place in a disconnected manner. As ABC solutions are relatively immature, there is a need for a coordinated and detailed exchange of experiences and lessons learnt regarding the benefits and challenges of such automation. Since 2010 Frontex has undertaken a number of initiatives to further develop and identify best practices and guidelines on ABC. The objective is to help fill the current knowledge gap, with a view to increase the efficiency and effectiveness and to harmonise user experience of checks at the EU external borders.

The establishment of a Working Group on ABC, composed of experts from Member States' border management authorities, has been one of such initiatives. The Working Group was tasked with the elaboration of minimum technical and operational requirements for ABC systems. This experience resulted in the publication of the Frontex Release 1.1 of the "Best Practice Guidelines on the Design, Deployment and Operation of Automated Border Crossing Systems" in March 2011. The Guidelines set out the basic "blueprint" of an ABC system and succeeded in creating vast interest among Member States and other stakeholders.

In July 2011 the Working Group was reactivated with a view to upgrade the Best Practice Guidelines on the basis of the feedback received from the relevant community, and to account from the introduction of new technologies as well as for changes in practice. Importantly, the Working Group decided to address the technical and operational dimensions of ABC systems in different documents in order to give greater entity to both categories of issues and to better target distinct audiences. The outcome of this coordinated effort is constituted by the present Best Practice Operational Guidelines for ABC Systems and their complementary resource, the ABC Best Practice Technical Guidelines.

The current documents are intended to be living ones. In this respect, Frontex would like to benefit from the input and expertise of relevant stakeholders in the field of ABC, such as national border management authorities, policy makers, international organizations, standardisation bodies, port authorities, academia, and industry offering technologies and products related to ABC. Future plans also include enlarging the set of requirements towards making facilitated border crossing accessible to a larger group of eligible persons, in particular third country nationals, and continue the development of a comprehensive roadmap for automated border controls. In doing this, Frontex will strive to promote closer cooperation with international organisations and standardisation bodies which are currently undertaking initiatives in this area, in order to ensure that a vision is shared among the stakeholders responsible for shaping the future of automated border control.

Edgar Beugels Head of the Research and Development Unit

³ Boeing, "Current Market Outlook 2012-2031 - Long Term Market", 2012.

⁴ As established in the Stockholm Programme for the period 2010-2014

EXECUTIVE SUMMARY

The present document constitutes a compendium of best practice guidelines on the design, deployment and operation of automated border control systems with a focus on their operational dimension. Automated Border Control (ABC) is defined as the use of automated or semi-automated systems which can verify the identity of travellers at border crossing points (BCPs), without the need for human intervention. In general, an ABC system consists of one or two physical barriers (e-Gates), document readers, a monitor displaying instructions, a biometric capture device, and system management hardware and software. The term Best Practice Guidelines (BPG), on the other hand, refers to knowledge, typically based on experience, which can be shared in order to achieve improved results towards specific objectives.

These BPG have been drafted by the Frontex Working Group (WG) on ABC in an effort to promote harmonisation of practice, similar traveller experience, and consistent security levels at the different BCPs where ABC systems have been deployed. The **intended audience** are decision makers, project managers and practitioners involved in the design, implementation and operation of ABC systems in the EU Member States (MSs). While these ABC Best Practical Operational Guidelines (BPOG) have been conceived as a standalone resource, ideally they should be read in combination with the Frontex "Best Practice Technical Guidelines for ABC Systems".

Both documents focus on ABC systems based on the use of an electronic travel document (generally an ICAO compliant e-Passport) which can be used by EU citizens without the need of pre-enrolment. Registered Traveller Programmes (RTPs) are outside its scope. The **biometric markers** covered include both facial recognition and fingerprints.

The BPOG are structured in two main areas. The first proposes guidelines and recommendations on the operational dimension of ABC, such as its operational and functional requirements, the implementation process, the system possible topologies and its integration in the host environment, the roles and tasks of personnel, and the handling of exceptions. The second addresses issues related to the traveller experience, including methods for awareness-raising among travellers, to deliver usage instructions and to achieve a high quality and user friendly service.

The Schengen Borders Code (SBC), the EU Visa Code, and national legislation set the framework for the various measures which are implemented at the BCPs of the Schengen area. Yet, the detailed operational model followed at each BCP is designed to target the specific situational requirements, which often leads to differences among the various implementations.

Border checks are the checks conducted at BCPs to ensure that a person, including their means of transport and the objects in their possession, may be authorised to enter the territory of the MSs or authorised to leave it. In the traditional, manual border control process, such checks are carried out by border guards. In contrast, when an ABC system is in use, some of the steps in the process are automated whereas others are carried out by the traveller as self-service. The overall traveller processing time of an e-Gate should be comparable or faster than of a manual line. However, in general the outcome (i.e. acceptance/rejection) should be the same, irrespective of whether checks are automated or manual. Furthermore, in order to achieve basic operational harmonization across EU implementations, some general operational requirements must be observed by any ABC implementation, for example in relation to the monitoring process and the handling of exceptions.

There are also some basic **functional requirements** which should be respected. ABC systems must be able to confirm whether a travel document is genuine by examining its optical and security features, and to verify the identity of the traveller by comparing the biometric data stored in the e-Passport chip with a biometric sample captured live from the traveller. In addition, the biographic data of the traveller may be checked against available databases.

The **implementation of an ABC system** is a complex process involving the mobilisation of significant economic resources and requiring of the cooperation of a number of stakeholders. A phased decision making approach can help the responsible authorities stay away from dead-end streets and avoid costly mistakes.

The development of a sound **Business Case**, which clearly identifies the key objectives of the implementation, should be the starting point for any ABC deployment. An honest **Cost Benefit Analysis (CBA)** is the most critical part of the business planning process. If properly executed, the CBA should provide a valuable insight on the cost and benefits associated with the deployment and operation of the ABC system in comparison with the baseline scenario, i.e. manual checks. It is advisable to follow a proven methodology that provides a structured, understandable, efficient, repeatable and low risk approach. To foster harmonization, Frontex has developed a complete framework comprising the tools and data for the modelling, simulation and cost benefit analysis of ABC systems and may be contacted before embarking in the CBA of an ABC system.

The **procurement process** can also play a critical role in the delivery of the ABC implementation strategic objectives. Different possibilities exist regarding what to tender: (1) to tender the product so that it will be the property of the tendering body, (2) to tender the product as a service. The latter means that the tendering body will not add property to their inventories but will engage into a service management contract with the supplier based on a Service Level Agreement (SLA), which has the advantage of accruing greater flexibility.

In order to fulfil the needs of the primary user, the authorities should define a set of requirements that create or reshape a product or components which can be acquired from the market. The tender terms of reference should also formulate knock-out criteria specifying technical and functional requirements with which the supplier has to comply in order not to be excluded from the tendering process. All offers need to be ranked on the basis of the tender criteria according to the offered prices, with a lower limit in place to avoid "dumping" practices.

Any large scale installation should be preceded by a **pilot** to identify key issues and reduce the risks of the final deployment. A research or benchmarking phase can help the authorities decide upon the system(s) which should be implemented in the pilot stage. This would involve testing and comparing a number of systems and designs available in the market across several dimensions, the most important of which are the system overall stability, security and service management. A pilot would then enable MSs to further evaluate the design and performance of the chosen system, including its Man Machine Interface, and to make changes before committing to a large scale deployment.

Besides the border management authority, other key actors who need to be effectively engaged in the implementation process are the port operator, the relevant carriers, and the supplier of the ABC technology. The **port operator**, in particular, can critically impact on the levels of usage of the eGates by influencing the location of the ABC system and facilitating awareness-raising among travellers. Port operators may also contribute to the installation of an ABC system by providing financial support as long as they also accrue benefits from the system.

Suppliers, on the other hand, are responsible for ensuring support to the operation of the system. SLAs should be clearly defined, including response times and penalties where applicable, in order to guarantee that cooperation with the suppliers is maintained at satisfactory levels.

In general there are three **topologies** of ABC systems in use. "**One-step process**" topologies enable the traveller to complete the whole transaction, including the document and the biometric verification, in one single process without the need to move to another stage. A variation from this is the "**integrated two-step process**" topology, in which the traveller will initiate the verification of the document and the eligibility to use the system at the first stage, and then if successful move to a second stage where a biometric match and other applicable checks are carried out. Finally, in the "segregated two-step process topology" the verification processes and the crossing of the actual border take place at separate locations.

As regards the **physical infrastructure** for the ABC system, synergies can be achieved by placing the manual and the automated lines (EU/EEA/CH) next to each other. The monitoring and control station for the e-Gates may be built in a way so as to allow manual first line checks in the case of an ABC system being out of service due to system crash, repair or maintenance. Having a fallback solution in place for the event of a system failure is particularly relevant in the early stages of an installation or if the design is untested.

There is an inherent trade off between service excellence and cost effectiveness that needs to be carefully balanced. For any given amount of traveller flow, more e-Gates will reduce queuing time but at the same time will use more resources (financial, material and human). A recommended way to determine the optimum number of e-Gates for a new installation or to decide on the upgrading of an existing one is by means of operational research. In particular, queuing analysis would show the relationship between the three key variables flow rate, service quality and lifecycle cost.

"Cold lines" (i.e. stand-alone unsupervised e-Gates) must not occur, as they would not guarantee acceptable levels of facilitation and security. Border guards may be assigned two **main roles** in the operation of an ABC system: operator and/or assisting personnel. The **operator** is responsible for the remote monitoring and control of the ABC system. A single border guard can typically supervise from three to ten e-Gates, although the average number in MSs with operational ABC systems currently sits at five. **Assisting personnel** (not to be confused with customer service staff) work closely with the operator, handling exceptions that take place at the e-Gates, redirecting travellers as needed, and assisting them on specific situations.

Acceptance of the ABC system by border guards is crucial for its successful operation. Proactive change management to engage staff and address their concerns has proven successful in reducing resistance to the introduction of the ABC implementation. In addition, initial and follow-up training will be required so that officers can operate the system successfully and contribute to its enhancements. A select number of officers may be trained as expert users to act as a first line of defence when technical issues occur.

Border guards need detailed instructions on how to deal with specific exceptional situations, including system malfunctioning, non-cooperative behaviour at the e-Gate, anomalies in ePassport chips, etc. These could be usefully specified in a modus operandi handbook (e.g. ABC Handbook for Border Guards).

Quality control is a process by which the quality of all factors involved in the operation and exploitation of the ABC system are measured. The retrieval from the system of a certain amount of anonymous operational data is required for the purposes of quality control and for the extraction of business statistics. ABC systems are subject to the same **privacy and data protection requirements and legislation** as applicable to any other system entailing the processing of personal data. The storage without proper justification of personal data identifying the traveller should be avoided.

Only if a significant number of travellers use the system the investment made will be justified. Thus, achieving a satisfactory **traveller experience** is key for the success of an implementation. While ABC systems currently provide a similar service to travellers, there are a number of differences between implementations, not only in appearance, but also in functionality and usage. This lack of universality, together with the relative novelty of such systems, makes the task of harmonizing the expectations and usability a difficult one.

Making the traveller aware that an ABC system is available at a particular port is critical to getting more travellers to leave the queue for the manual control. Travellers should be helped understand the benefits that the system brings to users, informed that they are eligible if this

is the case, and instructed on how to use the e-Gate. Information can be delivered through a variety of methods, including signs and logos, videos, leaflets and human assistance.

Signs, in particular, are very important as they often represent the first contact that the traveller has with the system. One of the key challenges lies in developing a set of signs and standard terminology across different national implementations that can be understood by the majority of the travellers. In the absence of a common name, the term "Self Service Passport Control" may be used in order to denote the existence of an ABC system.

Providing clear instructions at the e-Gate is essential in order to run a user friendly service. If possible, this should be combined with the provision of human assistance at the e-Gates through customer service personnel. This would generally consist of staff of the port operator which is tasked with providing guidance and advice to travellers in using the ABC system. Customer service personnel can also help manage the traveller flow by balancing it among the different e-Gates.

Ultimately, the ability of travellers to use the system easily and effectively will have a critical impact on its levels of usage and on the volume of rejections yielded. An implementation which is attractive and user friendly is thus crucial.

TERMINOLOGY

Although the recommendations and guidelines presented in this document are non-binding for Member States, the present terminology has been adopted in order to provide an unambiguous description of what should be observed in order to achieve a coherent approach with a common security baseline across the European Union external borders.

- SHALL This word, or the terms "REQUIRED" or "MUST", mean that the definition is an absolute requirement.
- SHALL NOT This phrase, or the phrase "MUST NOT", mean that the definition is an absolute prohibition.
- SHOULD This word, or the adjective "RECOMMENDED", mean that there may exist valid reasons in particular circumstances to ignore a particular aspect, but the full implications must be understood and carefully weighed before choosing a different course.
- SHOULD NOT This phrase, or the phrase "NOT RECOMMENDED" mean that there may exist valid reasons in particular circumstances when the particular behaviour is acceptable or even useful, but the full implications should be understood and the case carefully weighed before implementing any behaviour described with this label.
- MAY This word, or the adjective "OPTIONAL", mean that an item or feature is truly optional. A vendor may choose to include the option because a particular marketplace requires it or because the vendor feels that it enhances the product while another vendor may omit the same item or feature. An implementation which does not include a particular option MUST be prepared to interoperate with another implementation which does include the option, though perhaps with reduced functionality. In the same sense an implementation which does include a particular option MUST be prepared to interoperate with another implementation which does not include the option.

1. INTRODUCTION

1.1. Purpose and Audience

This document presents a compendium of best practice guidelines on the design, deployment and operation of automated border control (ABC) systems. These have been elaborated in an effort to achieve harmonisation of practice, similar traveller experience, and consistent security levels at the different border crossing points (BCPs) of the European Union/ Schengen area where ABC systems have been or are to be deployed.

The intended audience are decision makers, project managers and practitioners involved in the design, implementation and operation of ABC systems in the EU Member States (MSs). Decision makers at national and EU level will benefit from a better understanding of ABC systems, what they are, how they work, and more importantly how these help to manage the unavoidable security, facilitation and cost trade offs in border checks, thus allowing for better informed decisions when it comes to allocating scarce human and financial resources. The project managers from border management authorities will find detailed information in order to define its requirements, procure and implement a system that performs up to standards while staying away from previously known risks and dead-end streets. Finally, current and prospective practitioners, i.e. border guards and port operator personnel, will benefit from a wealth of practical information on what to do, and also what to avoid, in order to run an ABC system in an effective, efficient and user-friendly way.

1.2. Scope and Methodology

The scope of the present document is aligned with the European Commission (EC) and the International Civil Aviation Organisation (ICAO) recommendations, as available at the time of writing, on the use of e-Passports for automated border control without enrolment.⁵

Travel documents considered

ABC systems can be divided into two types: (a) systems without enrolment based on the use of an electronic travel document and (b) systems based on pre-enrolment which generally take the form of Registered Traveller Programmes (RTPs). The EC encourages MSs to deploy ABC systems without pre-enrolment for EU citizens carrying ICAO compliant e-Passports.

This document focuses on ABC systems based on 1st and 2nd generation e-Passports.⁶ There are no specific provisions in this document for combined or stand alone use of ABC systems serving RTPs.

Biometric markers used

Most ABC systems currently in use support facial recognition as the main biometric authentication method. However, there is a large base of 2nd generation e-Passports carrying both facial and fingerprint data and there are some MSs which have gained relevant experience in the use of fingerprints for identity verification in ABC systems. The EC is also considering fingerprints as the basis for an eventual EU RTP for Third Country Nationals (TCN).⁷ Thus, fingerprint recognition is covered in the present version of this document.

⁵ See in particular EC, "Communication from the Commission to the European Parliament, the Council, the European Economic and Social Committee and the Committee of the Regions: Preparing the next steps in border management in the European Union", COM(2008) 69 final, 13.02.2008; ICAO, "Guidelines for electronic - Machine Readable Travel Documents & Passenger Facilitation", Version - 1.0, 17.04.2008.

⁶ ICAO ("Doc 9303 Machine Readable Travel Documents", Third Edition 2008]) defines e-Passport as "a machine readable passport (MRP) containing a Contactless Integrated Circuit (IC) chip within which is stored data from the MRP data page, a biometric measure of the passport holder, and a security object to protect the data with PKI [Public Key Infrastructure] cryptographic technology, and which conforms to the specifications of Doc 9303, Part 1." First generation e-Passports contain the facial image of the holder; second generation (obligatory in the EU since June 2009) contain also two fingerprints in addition to the facial image.

⁷ EC, "Communication from the Commission to the European Parliament and the Council: Smart borders - options and the way ahead",

Methodology

The methodology used by the Working Group (WG) to develop the BPG in this document was based on the following tasks:

- State the problem and goals.
- Elaborate the list of relevant topics to be covered.
- Carry out research on current practice based on questionnaires, interviews and technical meetings.
- Analyse results and extract individual best practices.
- Debate and agree on proposed best practices.
- Build the present document.
- Conduct an internal and external review of the document.
- Approve these guidelines.

This document is based on the first release of "Best Practice Guidelines on the Design, Deployment and Operation of Automated Border Control Systems", published in March 2011, and is intended to be a living one, subject to regular updates in an attempt to gather and disseminate knowledge on state of the art technologies and best current practices regarding ABC systems. Furthermore, the aim is to validate its contents through consultations with all relevant stakeholders in the field of ABC.

1.3. About Best Practices and Guidelines

A best practice is a technique, method, process, activity, incentive, or reward which conventional wisdom regards as more effective at delivering a particular outcome than any other technique, method, process, etc. when applied to a particular condition or circumstance. The rationale behind this is that with proper processes, checks, and testing, a desired outcome can be delivered with fewer problems and unforeseen complications. A given best practice may only be applicable to a particular condition or circumstance and will typically need to be modified or adapted for similar but different circumstances.

A guideline, on the other hand, is any document that aims to streamline particular processes according to a set routine. By definition, following a guideline is never mandatory (protocol would be a better term for a mandatory procedure). Guidelines may be issued by and used by any organization (governmental or private) to make the actions of its employees or divisions more predictable, and presumably of higher quality.

Too often it is not easy to draw the line between Best Practices and Guidelines, and many times they are used together. Thus the term Best Practice Guidelines has been widely adopted in the industry to reflect that knowledge, typically based on experience, which can be shared in order to achieve improved results towards specific objectives. Along the present document, the term Best Practice Guidelines (BPG) will be used.

1.4. How to Read This Document

While these ABC Best Practical Operational Guidelines have been conceived as a standalone resource, ideally they should be read in combination with the Frontex "Best Practice Technical Guidelines for Automated Border Control (ABC) Systems" (also known as "BPTG").

The present document is structured in two main areas (1) operational considerations for ABC and (2) traveller experience.

The operational area proposes best practice guidelines and recommendations on:

• Operational and functional requirements of an ABC system.

- Implementation of an ABC system including the decision making process, procurement, and cost benefit analysis.
- The deployment of an ABC system with particular emphasis on different topologies and integration in the host environment.
- Personnel management i.e. the roles and tasks of border guards.
- How to handle the most common exceptions.

The traveller experience area proposes best practice guidelines and recommendations on:

- How to create awareness among travellers about an ABC system and educate them on its proper use.
- How to run a high quality and user friendly service, and help achieve a satisfactory travel experience.

The document includes a glossary clarifying the terminology used and a list of acronyms. In addition, it is complemented with a series of annexes listing additional reference material and providing an overview of the ABC systems which, at the time of writing, are operational or planned in the MSs.

2. General Overview of ABC systems

2.1. Concept

ABC is defined as the use of automated or semi-automated systems which can verify the identity of travellers crossing the borders at BCPs, without the need for human intervention. Currently, the ABC systems based on the use of an electronic travel document which have been deployed in the MSs rely on facial recognition as the basis for biometric verification, with the exception of Spain which has introduced the fingerprints alongside facial recognition.

The automated border check process starts with e-Passport scanning. The traveller inserts the biographical data page of the passport into the passport reader. The reader checks optical security features, extracts the characters in the Machine Readable Zone (MRZ) and communicates with the chip in the e-Passport to verify the authenticity of the document. A live captured facial image of the traveller is then compared with the one stored on the chip. In some implementations fingerprints are also checked as an additional biometric identifier.⁸ This process is fundamentally the same as in the manual border control booth. If the verification is successful the e-Gate allows the traveller to cross the border. If the verification fails, the traveller is referred to manual control. Human oversight is provided by a border guard in a monitoring and control station, who supervises the whole process. In addition to the document and identity verification processes, this may include other checks (such as database queries) to verify the eligibility for border crossing.

The use of e-MRTDs (in most cases e-Passports) as the storage medium for travellers' personal data means that no additional biometric registration of travellers is necessary. As such, ABC systems are dependable on the quality and accuracy of data stored in the travel document.

2.2. Main Functions and Features

In short, an ABC system performs the following tasks (the same ones as in the manual border control) with a high degree of automation:

• Check that the traveller trying to cross the border is carrying a genuine and valid travel document. This is more formally referred to as the "Document authentication process".

⁸ For additional details on the processes of fingerprint capture and verification please refer to the ABC BPTG.

- Verify biometrically that this travel document belongs to the traveller trying to cross the border. This is more formally referred to as the "identity verification process".⁹
- Check that the traveller is indeed entitled/authorized to cross the border.
- Allow/deny passage according to a pre-defined logic, sometimes requiring the intervention of the border guard operating the system.
- Guarantee the security in the overall process, meaning that only a traveller who has been cleared is allowed to cross the border (i.e. no tailgating), and that travellers who have been rejected are properly handled (e.g. refused in order to be redirected to the manual control). This is typically achieved by the usage of single or double automatic barriers (e-Gates) and tailgating detection/prevention mechanisms.

For the purpose of this document, these are the basic functions that any ABC system must perform. Other complementary or more advanced functions are also possible (e.g. automated profiling, registration of Entry/Exit), but are out of the scope of this document.

In general, an ABC system involves the use of:

- Physical barriers (one or two e-Gates).
- Full page e-Passport readers: optical recognition of the biographic data page, the MRZ and a radio frequency (RF) reader for communication with the chip.
- Monitor displaying instructions.
- Biometric capture device.
- System management hardware and software.

The systems may benefit from including uniqueness and liveness detection i.e. technologies which ensure that only one person enters the e-Gate at a time and that the biometric feature is enrolled from a "live" person.

2.3. Advantages of Automation

The primary objective of ABC systems MUST be to reconcile facilitation and security. In other words, facilitation is the main objective to maximize, and security a boundary condition that has to be met. Automated border control is currently targeted to EU, EEA and Swiss citizens (EU/EEA/CH) who according to the Schengen Borders Code are subject to a "minimum check".¹⁰ The "thorough check" carried out on TCN may set more requirements to the ABC systems as regards the process, but the main objective remains the same.

Cost-effectiveness is also an important dimension to be observed. Properly set ABC systems allow for an increased volume of travellers checked at first line control without necessarily having to increase the number of border guards. Moreover, it can be expected the costs will go down when ABC lines become more widespread, while well trained and motivated operators can further contribute to the effectiveness of the systems.

For every task in the border check process that is modified by the introduction of the ABC system, it is important to carry out a risk assessment in order to understand how the automation has impacted on existing risks or created new ones, and thus react accordingly.

ABC systems can be equally effective at air, land and sea BCPs. However, their use at land and sea BCPs has to be further explored because of the limited or lack of practice among MSs.

⁹ For further details on the Identity Verification Process, please refer to the ABC BPTG.

¹⁰ Regulation (EC) No <u>562/2006</u> of the European Parliament and of the Council of 15 March 2006 establishing a Community Code on the rules governing the movement of persons across borders (Schengen Borders Code).

3. OPERATIONAL CONSIDERATIONS FOR AUTOMATED BORDER CONTROL

3.1. Overview of the Border Checks Process

The Schengen Borders Code, the EU Visa Code,¹¹ and national legislation set the framework for the various measures which are implemented at the BCPs of the Schengen area. The detailed operational model followed at each BCP is carefully designed according to the specific situational requirements, the border check code of practice, the cooperation schemes in place with neighbouring countries and risk analysis, among other factors. Thus, differences are often found from one implementation to another.

The notion of "border check" means the checks carried out at BCPs, to ensure that a person, including their means of transport and the objects in their possession, may be authorised to enter the territory of the MSs or authorised to leave it. In ABC some tasks are automated and others are carried out by travellers as self-service. As a general principle, there should be no difference in the outcome (i.e. acceptance/rejection) if border checks are automated or carried out in the "traditional" way. However, it is important to note that automating border check procedures when it is technically feasible with equal level of accuracy and security, allows a better use of personnel, e.g. by allocating more resources to check those categories of travellers whose checks cannot be automated. On the other hand, the border check process can be split into several sub-processes or tasks. Each sub-process is an individual part of the overall process.

3.2. General Process Flow

The following flow diagram illustrates a tentative border checks process. This is presented here for illustration purposes only, in an attempt to provide the right context for the requirements and guidelines hereby proposed. It should not be considered as an explicitly recommended practice since the specific needs of each border crossing point may require a different approach.

¹¹ Regulation (EC) No 810/2009 of the European Parliament and of the Council of 13 July 2009 establishing a Community Code on Visas (Visa Code).

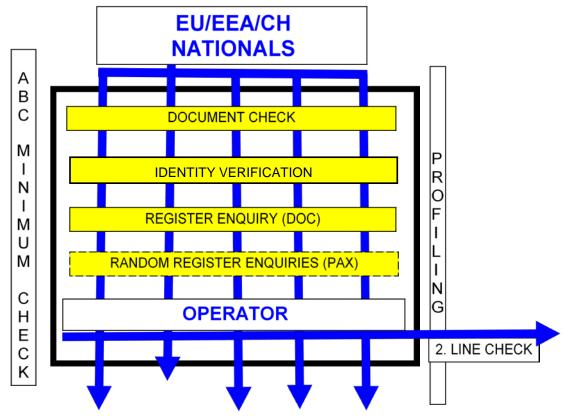


Figure 1: Border Checks Process Flow

The yellow colour indicates the tasks within the process that can be automated by means of an ABC system, hence these will be the focus of subsequent discussion.

3.3. Operational Requirements

The following general operational requirements MUST be observed by any ABC system in order to achieve basic operational harmonization across EU implementations:

- 1. "Cold lines" (i.e. stand-alone unsupervised e-Gates) MUST NOT occur. There SHALL always be an operator present who monitors the functioning of the e-Gates.¹² The operator MUST be trained to use the system and also to be capable of reacting to malfunctions and to non-cooperative behaviour on the part of the traveller.
- 2. The operations of an ABC system MUST comply with EU legislation and be compatible with the Practical Handbook for Border Guards (Schengen Handbook) where applicable (e.g. systematic database queries shall not be done on persons enjoying the Community right of free movement except on their travel documents).¹³
- 3. The number of e-Gates attended by each officer (operators and/or assisting personnel, see below) SHOULD be adjusted depending of the number of travellers during a time period.
- 4. An ABC system MUST be easy to use by travellers, requiring as little guidance as possible. There SHOULD be adequate instructions for the use of the e-Gates. If ABC

¹² The Schengen Borders Code (Article 7) explicitly assigns responsibility for conducting checks at the external borders to border guards. Thus, monitoring by an official constitutes a pre-condition to fulfil legal requirements.

¹³ European Commission, "Recommendation establishing a common 'Practical Handbook for Border Guards (Schengen Handbook)' to be used by Member States' competent authorities when carrying out the border control of persons, C(2011) 3918 final, 20.6.2011.

systems are complicated or unintuitive to use, travellers will be likely to seek manual lines instead of automated ones.

- 5. Tailgating MUST NOT be possible. Regardless of whether lines have a mantrap configuration or not, there SHOULD be an automated detection of tailgating to alert the operator.
- 6. The physical disposition of the area where the ABC system has been set up MUST prevent trespassing. There will be situations when some e-Gates are out of service or the passenger flow does not demand the whole line of e-Gates to be opened. Therefore, a flexible configuration is recommended to ensure a smooth operation of the e-Gate line.
- 7. The overall traveller processing time of an e-Gate SHOULD be comparable or faster than of a manual line.
- 8. The system MUST alert the operator to pay attention when a minor is using an e-Gate. The Schengen Borders Code commands that particular attention SHALL be paid to minors crossing an external border, whether travelling accompanied or unaccompanied.¹⁴
- 9. Some MSs do not allow minors (i.e. persons under 18) to use e-Gates, but some MSs have no legal basis to refuse them access to automated lines. If minors are allowed to use the ABC system, the border guard operating the gates shall carry out a further investigation in order to detect any inconsistencies or contradictions in the information where there are serious grounds for suspecting that they may have been unlawfully removed from the custody of the person(s) legally exercising parental care over them.
- 10. As technical failures or breakdowns may happen, contingency plans and procedures SHOULD be in place to inform the travellers, airlines/carriers and all relevant authorities working at the BCP on these measures.
- 11. If a traveller is unable, for any reason, to use the ABC, and is redirected to a manual border control booth, due attention MUST be paid to ensure that the ensuing procedures are in full compliance with fundamental rights.

3.4. Functional Requirements

This section outlines the process of how travellers are verified by the ABC system. It is not intended to go into specific technical details as these will be dependent on the pre-existing IT infrastructure and are covered, to a much greater extent, in the BPTG. It is thus included here for context and reference purposes.

The diagram below sets out the typical process for the verification of travellers using an ABC system. The general principle is that, if travellers fail any of the checks, then either they will be rejected by the system and will see an officer in the traditional manual process, or the failure will be dealt with by the operator and/or the assisting personnel. While in general it is RECOMMENDED that a process similar to the one outlined here is adopted, there are a number of its aspects which are essential. These are indicated in the sections below.

¹⁴ Schengen Borders Code, Annex VII, paragraph 6.

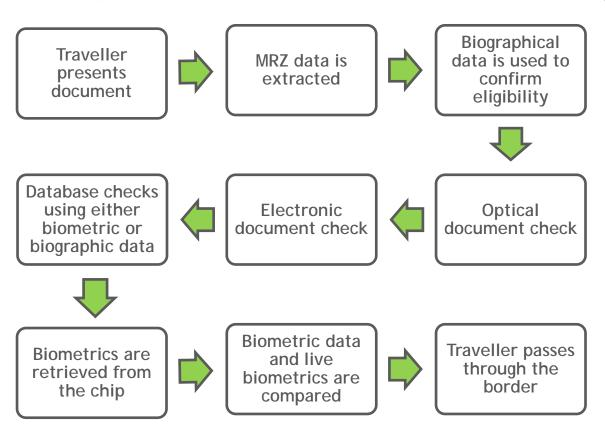


Figure 2: ABC process

3.4.1. Checking the document authenticity/validity

As noted above, the ABC systems discussed in this document are based on the use of ICAO compliant e-MRTDs. The process of verifying that the document is authentic and valid for use begins with the reading of the MRZ. Once the MRZ has been read the system can proceed with the subsequent stages of document authentication. If the MRZ cannot be read successfully the traveller will be rejected and will need to be processed manually by a border guard.

ABC systems MUST carry out two checks to confirm that the document is genuine: ¹⁵

- A verification of the optical security features of the document presented by the traveller.
- A verification of the electronic security features of the chip contained in the document.

The optical document check provides some valuable assurance that the document is a genuine one, but it SHOULD NOT be treated as the sole method of verifying the document. The primary check that MUST be carried out is the electronic document check. This will confirm that the chip is genuine and has not been altered, which in turn gives certainty that the biometric data contained on the chip is authentic.

The databases which support the verification of optical and electronic security features need to be updated on a regular basis or otherwise significant numbers of travellers will be rejected as new documents and chips are released. The procedures for conducting such updates are outside the scope of the ABC system but it is essential that a reliable system is in place.

¹⁵ For requirements on the Document Authentication Process, please refer to the BPTG.

3.4.2. Identity verification

3.4.2.1. Biographical data

Since the alphanumerical data extracted from the MRZ is needed to perform the basic access control (BAC) function in order to access the chip in the e-Passport, it is RECOMMENDED that the same data is used in other parts of the process, such as eligibility checks, including database queries, if applicable.

3.4.2.2. Biometric data

The ABC system MUST retrieve the biometric data from the chip in order to compare it with the biometrics captured live from the traveller. If the two sets of biometrics match, the traveller will be able to proceed. The same principles apply regardless of the biometrics concerned.

3.4.2.3. Consultation of databases/watch lists

The biographic data may be checked against available databases. If there is a potential match then the traveller SHOULD be directed to an officer. The exact process will depend on the procedures in place within each border management authority.

3.4.2.4. Recording of entry/exit data

Depending on the implementation, the system MAY allow the recording of traveller's Entry/Exit data. For such implementations particular attention should given to the existing legal framework.¹⁶

3.5. Implementation of ABC system

3.5.1. Decision making process

It is RECOMMENDED to have a phased approach regarding the decision making process for the implementation of an ABC system. This is particularly important for MSs which are new to ABC because, although systems are beginning to become standardized and it might seem that they can be bought "off the shelf", in practice each MS has unique requirements for the operation of their border control and so any system will need to be designed to meet specific demands at the local level. A number of MSs have followed this model and it has helped to avoid costly mistakes later on.

While the process may vary from one MSs to another, the following key phases are examined below:

- 1. ABC Business Case.
- 2. Cost Benefit Analysis.
- 3. Risk assessment Procurement.
- 4. Testing research and validation.
- 5. Running a pilot.

By following this process the authorities should be in a good position for taking a dependable decision on the ABC implementation.

3.5.1.1. ABC Business Case

Innovative projects are often dependent on subsidies granted by governmental institutions or provisioned funds by highly involved stakeholders. Before a budget can be committed to the ABC project, however, it is RECOMMENDED to develop a robust Business Case and to perform a sound Cost Benefits Analysis (CBA).

¹⁶ Some MSs, but not all, already record entry and exit data at their external borders. In addition, the EC has announced plans to launch a EU-wide Entry Exit System as part of the Smart Borders Package (see COM(2011) 680 final).

This section is not intended to go into detail on how a Business Case for ABC should be constructed, as this will be a matter for individual MSs. Yet it is important to emphasize, that the development of a Business Case SHOULD be the starting point for any ABC deployment. It is critical to identify what the problem is to be addressed by the roll out of an ABC system. For example, is an ABC system being introduced to clear queues, or increase security? Is it to replace certain functions of the border guard officers or to lower the costs of operations? Is it to provide a visible piece of technology for the travelling public? A clear focus on business outcomes will increase the chances that the system will work effectively and address the key concerns of the border management authority.

ABC deployments have the potential to be politically driven, and if this is the case then one will need to be realistic about what the system can achieve. Political drivers can have a dramatic impact on any Business Case and this could result in a system deployed without clear requirements at locations where there is no strong benefit. Thus developing a successful Business Case can provide a clear line of arguments in order to convince decision makers and select among available offers from the market.

Once the Business Case for the system is clearly defined, it is possible to begin defining how and where the system should be deployed (see section 3.6 for details on deployment).

3.5.1.2. Cost Benefit Analysis

This is the most critical part of the business planning process. Defining a clear method for calculating the financial benefits of the system is essential as the Business Case will rely heavily on whether the ABC system delivers efficiencies over the existing manual process. With this in mind it is RECOMMENDED that a detailed analysis is carried out on the cost of operating the manual control as this will provide a good platform for comparison with the ABC system.

The CBA is intended to support the decision making process, by providing an insight on the differential cost and benefits that come from the deployment and operation of the ABC system against the baseline scenario, i.e. manual checks. A properly conceived and executed CBA facilitates the decision making process around key questions, like:

- Does it pay off to invest in the project?
- What are the costs and benefits for each stakeholder?
- What are the possible outcomes and their likelihood?
- What uncertainties and risks are really relevant in this project?
- Should we run a pilot first? How much should we spend in it?
- What is the optimal design and dimensioning?
- Should we buy, rent or pay per use?
- What if...?

The first principle of good cost benefit analysis is that it should be honest (e.g. it should not underestimate costs or outweigh benefits, or be specifically tailored to support an already made decision). The second principle is to follow a proven methodology that provides a structured, understandable, efficient, repeatable and low risk approach.

To foster harmonization, Frontex has developed a complete framework comprising the tools and data for the modeling, simulation and cost benefit analysis of ABC systems and may be contacted before embarking in the CBA of an ABC system.

The CBA process SHOULD be structured in four stages:

- 1. Defining the requirements and goals that the CBA will pursue.
- 2. Developing the models that reproduce the system and environment.
- 3. Gathering the data.
- 4. Carrying out a meaningful analysis towards the decisions under study.

The CBA process is one of dialogue that involves at the very least decision makers, ABC technical and operational experts, and a facilitator who can steer the process and translate the

discussion and group knowledge into analytical/modeling/data components. The CBA team MUST include all these stakeholders. Failing to do so will not only ensure that relevant information and perspective are lost, but also that the results will lack the buy-in from the parties being left out.

The requirements and goals for the CBA SHOULD be relevant for the decisions under study. Too often the requirements and goals are unnecessarily detailed, complicating the next stages, making traceability of results difficult, and increasing the risk of incurring in mistakes.

The models SHALL be no more complicated or detailed than strictly needed for the purposes of the requirements and goals defined in the previous stage. Expert validation is RECOMMENDED, particularly if the analyst is not familiar with modeling and simulation techniques.

It is also RECOMMENDED that the modeling of the ABC system is flexible enough to target the largest possible traveller cohort. By being able to accommodate ID cards holders, partnership arrangements with other countries, minors, visa holders, residents, and multiple biometrics the system will be able to respond to changes in business requirements and provide greater value for money over the long term. As noted above, flexibility should be embedded into the system so that it is able to accommodate changes.

Using good data is extremely important. Field data SHALL be used whenever possible. In the absence of field data, tentative data from other installations MAY be used. When neither one nor the other are available, or deemed to be not applicable, standard industry benchmarking figures MAY be used. Figures obtained through industry or product catalogues SHOULD be treated with caution.

The analysis stage SHOULD take into consideration the reliability of data and assumptions made. It is RECOMMENDED that a sensitivity analysis is made (using tornado charts) and relevant "what if" scenarios are analysed. The result of the analysis might uncover aspects that were left out in the definition of the problem, factors that need remodeling, or data whose uncertainty needs to be narrowed down. In these cases, the process SHOULD be iterated taking into account the new requirements, knowledge and considerations.

Headline cost of the system has a big impact on the eventual benefits, so a system which has been designed to deliver an agreed outcome will allow cost reduction and innovation. It is therefore RECOMMENDED that the cost/ benefit model makes some assumptions on the expected cost, but that the requirements are not so tightly defined so as to result in an increase in cost or that opportunities to reduce cost are missed. A good example of this is the debate over mantrap vs. single physical barrier design, where the same outcome was achieved by introducing a range of sensors, reducing space and cost.

3.5.1.3. Risk assessment

It is RECOMMENDED that detailed work on assessing the risks associated with ABC is carried out as part of the planning process. As the technology is relatively new to the majority of border management personnel it is important to capture the attitude to risk and also be open about the potential areas of uncertainty.

With the introduction of an ABC solution, border checks shift from the requisite assessment of 100 per cent of the travellers characteristic of manual control to the performance of risk-based controls. It is RECOMMENDED to launch a process of change management in order to support the border management authority personnel in learning to work with the system.¹⁷

¹⁷ The introduction of new technology may create uncertainty and lead to feelings of insecurity among the border guard officers. In this context, the expression "change management" refers to the strategies adopted by the border management authority to deal with such uncertainty in a constructive way and promote the development among the staff of new attitudes and behaviour that are instrumental to the introduction of the new processes required for the operation of the ABC system. For example, in relation to the installation of the No-Q system, the Netherlands embarked in a pro-active change management process which focused on fostering open communication through look and feel sessions and encouraged operational feedback by border guard officers.

Border management authorities have to calibrate technical and operational requirements for the ABC system, e.g. concerning the percentage of facial match, thresholds and secure data traffic (see the ABC BPTG for additional details). As regards software risk in terms of malicious software and backdoors, it is RECOMMENDED to timely execute a source code review in cooperation with the supplier.

3.5.1.4. Procurement

Determining the manner of acquiring the product

It is RECOMMENDED to set requirements in order to create or reshape a product or components which can be acquired from the market. This can be accomplished by doing research on what the market has to offer, implementing pilots and determining how components need to be adjusted to specific demands. Moreover, one of the challenges in acquiring a product is to come up with a set of requirements that can fulfil the acceptance criteria as defined by the primary user.

In tendering a product there are different choices to be made when it comes to acceptance criteria and to the decision-making process. Governments could tender the product as a whole and make the supplier responsible for an optimized decision-making process on the basis of government demands, or instead could tender the product as a whole and make the supplier responsible for an optimized technical process interacting with self-made decision making intelligence. One reason for opting for the creation of government decision making intelligence is that this would allow full control over the actual business rules without having to consult the supplier to make functional changes.

It is RECOMMENDED to decide well in advance on the procurement model which will be used in acquiring the product. This SHOULD be done in accordance with national and EU procurement policy, ¹⁸ and it may be determined on the basis of contracts which already are in place.

Tendering hardware and/or software

A product involving hardware and/or software can be tendered through two different approaches. Governments may choose to acquire the hardware itself and be responsible for creating and servicing the software which steers the decision making process. Another option is to acquire both hardware and software and make the supplier responsible for setting the requirements wanted.

When it comes to deciding on the tendering process, there may be a closed tender with a preselection stage in order to determine which companies are qualified, on the basis of experience and reliability, to provide a complete offer and receive classified information.

A tender based on a sound list of requirements should provide governments with a qualitative product. Besides the qualitative aspect, getting a cost-beneficial product should obviously be a major goal of tendering.

Elaborating the Terms of Reference

In setting requirements it is advisable to generate internal studies to define functional and technical demands based on security processes and traveller flows in the designated area. Doing research in a real life environment can also supply valuable information as to the criteria which the product should meet. Support regarding the creation of a tender document for the definition and tendering phases could be provided by external and/or internal experts.

In order to warrant the acquisition of a product which fulfils key requirements, it is RECOMMENDED to formulate knock-out criteria regarding technical and functional requirements

¹⁸ See in particular Directive 2004/18/EC of the European Parliament and of the Council of 31 March 2004 on the coordination of procedures for the award of public works contracts, public supply contracts and public service contracts (OJ L 134, 30.4.2004, p. 114-240).

with which the supplier has to comply. Any non-compliance should imply exclusion from the tendering process.

It is RECOMMENDED to ask competitors to provide information on performed field tests (if available) regarding experiences with the implementation of the e-Gates or similar systems.

In the end all offers need to be ranked on the basis of the tender criteria according to the offered prices, with a lower limit in place to avoid "dumping" practices. These may happen if offers are ranked only by the lowest price, which means that in the ranking criteria price has more value than qualitative criteria. Thus, it is RECOMMENDED to set up a pricing model which duly includes the quality standards that have to be delivered. For example, a 100 per cent total score could equal to 40 per cent price and 60 per cent quality requirements as defined by knock-outs and options.

The tender documentation shall fulfil legal requirements and the tendering process be clearly defined, both in order to ensure transparency and to minimize any chances of lawsuits. The time it takes to tender can vary depending on which body is tendering and on how the process is being managed.¹⁹ The overall time for having a complete tender, including the time devoted to the creation of requirements and to the actual tendering until the signing of the contract, can be more than one year.

The duration of the contract is dependent on the type of product/service which has been tendered. Different possibilities exist regarding what to tender: (1) to tender the product so that it will be the property of the tendering body, (2) to tender the product as a service. The latter means that the tendering body will not add property to its inventories but will engage into a service management contract with the supplier based on a Service Level Agreement (SLA).

The service management model offers flexibility to generate various service management levels for ABC systems. In certain areas there might be a need for enhanced service management or better performance depending on flow pressure or on the wear off time. Moreover, with this model it is possible to introduce changes to the ABC system without having to purchase all new components when there are innovations in the market or when multimodal techniques are to be installed.

Evaluating proposals

Before implementing the ABC system, validation procedures SHOULD be developed and executed by the primary user of the systems, both from the functional/operational and technical side. All installations need to be subjected to these tests as part of the acceptance process.

Formulating and managing Service Level Agreements (SLAs)

There are different approaches to the formulation of SLAs:

- SLAs which concern services of the supplier should be formulated as part of the tender documentation.
- SLAs concerning helpdesk services, incident management and energy support should be managed in a governance framework. When such framework is already in place, SLA may be incorporated to it.
- SLAs can also be managed as part of the activities of a Support Unit within a government department (ITIL, Service Operation). In this case, a flexible communication framework should be put in place to make sure that this Support Unit can operate effectively, especially when more than one government body is involved in the provision of technical and/ or functional support.

¹⁹ Public, private or public-private partnership

Operational, tactical and strategic levels should be clearly defined and responsibilities should be allocated to the different bodies and suppliers taking part in the SLA framework. When systems are operational and SLAs need to be managed it is RECOMMENDED that SLA criteria are agreed upon in a formal manner and are measured and controlled according to the responsibilities formulated in the framework. Failure to address this issue would entail the risk of disputes at later stages.

3.5.1.5. Testing research and validation

Before running a pilot, it is RECOMMENDED that the authorities carry out a market consultation and related research in order to have a clear overview on the present and future possibilities available in the market.

After a market consultation has been performed, a request should be addressed to different suppliers for the purpose of testing their systems. Testing is important because, when tendering a product in the future, governments should be quite certain that the requirements set will result in acquiring flexible and easily adjustable systems.

Once a clear view of the market possibilities has been developed, the authorities should consider having a pre-pilot testing-research or benchmarking phase with different systems and designs. A testing-research phase may assess the following dimensions:

#	Dimension	Focus
1	Installation	Physical characteristics of the product. Does the product consist of two e-Gates or of one? Of a fixed camera or a moving one? etc
2	Design and operational ability	System design, materials, and usability from the perspective of the traveller and of the border guard
3	Usage of sub-products	Components being used in the ABC system: the document reader, the biometric capture unit, the biometric verification unit etc
4	Compatibility	Various possibilities regarding interfaces and architecture
5	Speed	Speed of the system as a whole and if possible of the different sub-processes
6	Accuracy	Biometric performance
7	Stability	Overall stability of the product and of the different components, and service management performed
8	User acceptance	Experiences with the product from different perspectives, including from the perspective of the border guard, high level immigration officers, the traveller and the port operator
9	Security	Security aspects of software and hardware as well as their flexibility and the possibilities for adjustment. The security aspect should also take into consideration the securing of the data processed by the system
10	Service management	Requirements for technical, configuration,

security and incident management. The service management dimension should also encompass the helpdesk and problem management levels as well as the procedures to escalate issues when they cannot be solved at a certain level

Table 1: Testing-research phase dimensions

It is RECOMMENDED that the authorities make a final report on the performance of each of the systems tested. By comparing the results outlined in such reports, it should be possible to choose the system(s) which will be implemented as a pilot. The most important of all the aspects considered should be the system overall stability, security and service management.

3.5.1.6. Running a pilot

It is RECOMMENDED that any large scale installation be preceded by a pilot phase to identify key issues and implement improvements. A pilot phase allows the MS to evaluate the design and performance and make changes before committing to a large scale deployment. Implementing a pilot is crucial to ascertain how stability, service management, interfaces and security processes are performing. Furthermore, environmental aspects, mainly lighting and the IT infrastructure, can impact on the performance of the system and thus need to be observed and tested.

A pilot would also allow validation of the new border process. In order to work with ABC systems and use them as a proper tool in servicing travellers border guards have to familiarise themselves with the system functionalities and such functionalities have to be tested in the operational environment.

The systems installed in the pilot phase will have a certain design and Man Machine Interface (MMI). This MMI is as key for travellers as it is for border guards in creating a smooth process. Testing the MMI is critical and will help in sharpening the requirements, as border guard officers and travellers will be able to provide feedback and describe their experiences in interacting with the system.

Acceptance of the system by border guards is crucial for its successful operation. Explaining the technical aspects and processes of ABC system will increase confidence, which can be instrumental in change management strategies with a view to strengthen the process and the speed of innovation.

3.5.1.7. Taking a decision

By following the various steps of the phased approach described above, the border management authority and the cooperating third parties, if applicable according to the financial arrangements specific to a certain implementation (see Section 3.5.3 on cooperation with third parties), should be in a position to take a well-informed decision on the implementation of an ABC system which is tailored to their requirements.

3.5.2. Equivalence of performance

ABC systems have allowed border management authorities to analyse processes and decision making in greater detail. Experience has shown that the principles of biometric matching are not well understood, and for this reason it is RECOMMENDED that senior managers within the border management authority are educated on the principles of ABC functioning and on key concepts such as False Accept Rate (FAR) and False Reject Rate (FRR) as this will increase their understanding on the limitations of the system and increase their confidence.

ABC systems have also highlighted that the facial matching performance of officers is unknown, and this prevents a fuller comparison of how ABC systems perform in relation to the traditional manual alternative. An academic study would contribute to fill this gap in our collective knowledge.

3.5.3. Cooperation with third parties

There are two main groups who need to be effectively engaged besides the border management authority: the port operator and the relevant carriers, on the one hand, and the supplier of the ABC technology, on the other. If successful engagement with these two groups is achieved then the border management authority will be more likely to see high levels of take-up by the travelling public.

3.5.3.1. Working with the port operators, carriers and other agencies

The border management authority MUST have strong levels of support from the port operator to achieve success. The e-Gates SHOULD be situated in a prominent location (see section 3.6.4 on integration in the host environment), and have good signage and way finding information. In most cases this will demand some physical restructuring of the port environment, and this cannot be achieved without the support of the port operator.

Additionally the port operator is the primary point of contact with the carriers serving the port, so they have a major role to play in making travellers aware of the ABC system prior to their arrival. Finally the port operator is also in a position to make a tangible contribution to the ABC system, either in the form of financial support or a partnership agreement, or by providing customer service personnel to assist travellers on how to use the system.²⁰

3.5.3.2. Working with suppliers: Service Level Agreement (SLA)

The supplier has the most important role to play in ensuring that the system is trouble free, as they are responsible for guaranteeing that it operates as intended and is kept in service. The SLA (see section 3.5.1.4 on procurement) with the supplier MUST be clearly defined, and cover any sub-contractors. In particular it is RECOMMENDED that:

- Response times, fix times and penalties are explicitly defined, and a workable service management framework is established to enable faults to be reported quickly and accurately.
- Personnel operating the service desk are educated on ABC to increase their understanding of the system.
- Officers are trained to troubleshoot problems on site to keep e-Gates operational.
- The supplier is transparent about the level of engineering coverage this is particularly important if there are multiple sites.
- There is a defined schedule of maintenance to reduce the number of failures.
- Reliability is "designed in" by ensuring the system is as modular as possible with the fewest number of moving parts.
- There are regular stakeholder/ supplier forums.
- There is a defined change control mechanism.

3.6. Deployment of ABC system

3.6.1. Topologies of ABC system

In general there are three topologies of ABC systems in use. The WG has agreed on the following terms to describe each configuration:

²⁰ Within the context of this BPG, "customer service personnel" refers to staff of the port operator which is tasked with providing guidance, advice and assistance to travellers in using the ABC system. Some MSs use the term "hosts" to refer to this personnel.

• **One-step** process which combines the verification of the traveller and their secure passage through the border. This design allows the traveller to complete the whole transaction in one single process without the need to move to another stage.

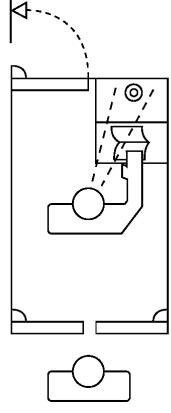


Figure 3: One-step process with mantrap

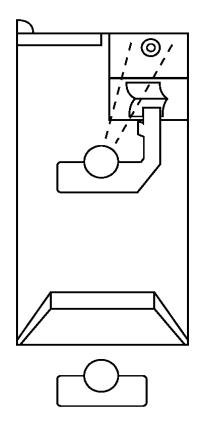


Figure 4: One-step process with virtual mantrap

• Integrated two-step process, which is a variation on the one-step design described above. The difference between the two topologies is that in an ABC system designed as an integrated two-step process the traveller will initiate the verification of the document and the treveller's eligibility to use the system at the first stage, and then if successful move to a second stage where a biometric match and other applicable checks are carried out.

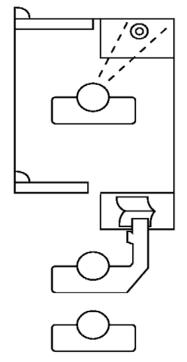


Figure 5: Integrated Two-Step Process with Mantrap

• Segregated two-step process where the process of traveller verification and their passage through the border control are completely separated. The traveller verifies at the first stage, a tactical biometric is captured or a token is issued, and then the traveller proceeds to the e-Gate where the tactical biometric or the token is checked to allow border crossing.

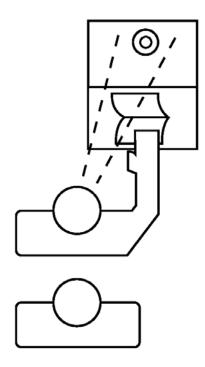


Figure 6: Segregated Two-Step Process – Step 1: Biometric Verification and Document Authentication Kiosk

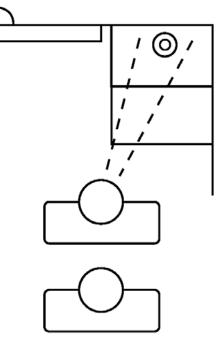


Figure 7: Segregated Two-Step Process - Step 2: Biometric Token at the e-Gate

3.6.2. Physical infrastructure: arrangement of the e-Gates and the monitoring and control station

Queuing lines for the e-Gates SHOULD be located next or close to the queuing lines for manual checks. Very often it is difficult for inexperienced travellers to orient themselves towards the correct queuing lines, be they manual or ABC. If the wrong line is chosen by accident it SHOULD NOT be too complicated to reach the intended line. Some synergy on operations can also be achieved when manual and automated lines (EU/EEA/CH) are situated next to each other. In particular, this eases the pulling of travellers from the manual queue to the ABC system by customer service personnel (see 4.2.3 on "managing traveller flow").

The monitoring and control station may be built in a way so as to allow manual first line checks. A possible approach is to build the monitoring and control station like a control booth for two manual lines. One post is for the operator and the other for their assisting personnel (see section 3.7.1 on the roles and tasks of personnel). If an incident occurs that requires of further inspection or an interview, the operator will point out the traveller to the assisting personnel who will guide the person out of the system for closer scrutiny. The monitoring and control station may have the same equipment as manual lines and MAY also be used as two manual lines in the case of an ABC system being out of service (e.g. due to system crash, repair or maintenance).

3.6.3. Environmental factors

This section sets out the factors which should be considered when deciding on the physical location of the ABC system.

In the early stages of the implementation there will probably be constraints (for example in relation to existing infrastructure, cabling, hardware design, and lighting) affecting where the system can be installed, as the ABC will have to be accommodated within the existing border control arrangement.

Yet, it should be noted that the location of the system will play a large role in determining how many travellers use it, how successful it is, and what level of performance can be achieved.

3.6.3.1. Location requirements

The location of the ABC system will be partly dictated by the size of the hall and the prevailing traveller flow. It is RECOMMENDED that the system is placed:

- In front of the existing manual control. Placing the system behind the manual control has a detrimental effect on traveller usage. MSs have observed that in those installations where, due to space constraints, the e-Gates were placed behind the manual control stations, the system was left unused and this resulted in poor customer satisfaction and wasted resources.
- In a highly visible and prominent location. It is essential that the system is visible to travellers as soon as they enter the hall. If travellers enter from a variety of locations then the system should be sited to favour the prevailing traveller flow. In some MSs ABC systems were placed at the far end of the hall, and whilst this was better than situating them behind the manual control lines, it impacted on usage as travellers tended to turn to the manual lines closer to the entrance.
- Alongside the manual lines (EU/EEA/CH). This will allow the travellers who are queuing for the manual lines to observe the users of the e-Gates, which will promote further usage of the system and allow self-education to take place.

Consideration should also be given to the location of the monitoring and control stations. A number of options are available, such as behind the system; alongside it; or in an elevated position overlooking it.

It is RECOMMENDED to place the monitoring and control stations behind the ABC system in order to enable their use as first line control booths if the ABC system is out of service (see section 3.6.2 on physical infraestructure). That way the traveller will still go straight ahead and will not need to be redirected. On the other hand, the chosen location of the monitoring and control station may be dictated by the space available in the hall.

Whatever location is chosen some account should be taken of the potential need to relocate the stations in the future. A flexible configuration is RECOMMENDED so that this can be accomplished at a minimum cost.

3.6.3.2. Environmental lighting conditions

It is RECOMMENDED that environmental factors such as strong electric lighting, variable daylight or illuminated advertising boards are also taken into account when positioning ABC system. This is particularly relevant for systems based on facial recognition where variable lighting due to daylight can trigger performance issues with travellers being "silhouetted" by strong background light, which may result in high numbers of rejections. This challenge was experienced by some MSs.

3.6.4. Integration in the host environment

It is RECOMMENDED that the system is integrated into the hall to contribute to the smooth flow of travellers through the border control. Ideally such integration should take place in such a way so as to allow for the expansion of the system if traveller usage increases. This will facilitate the gradual move of travellers from the manual process towards the automated lines.

3.6.5. Flexibility to accommodate changes

3.6.5.1. Optimal dimensioning of the system

The number of e-Gates available for travellers will vary with the flow rate to be processed and the service quality delivered. For any given amount of traveller flow, more e-Gates will reduce queuing time but at the same time will use more resources (financial, material and human) and will complicate the monitoring, support and risk profiling tasks. There is an inherent trade off between service excellence and cost effectiveness that needs to be carefully balanced.

One way to determine the right dimensioning of the number of e-Gates is by means of operational research. A queuing analysis, either analytical or by simulation, will reveal the relationship between the three variables 1) flow rate, 2) service quality and 3) lifecycle cost; and will allow for the identification of bottlenecks, resource consuming elements and optimal trade offs.

A possible way to carry out such analysis is as follows:

- The flow of travellers is examined.
- A service quality Figure of Merit (FoM) is defined (e.g. queuing time).
- A desired value is chosen for this figure of merit (e.g. less than 5 minutes for 95% of travellers).²¹
- The traveller flow is stochastically characterized (e.g. arrival rate as a log-normal distribution).
- An operational model is developed observing different arrangements and number of e-Gates.

²¹ See the IATA "Airport Development Reference Manual".

- A lifecycle cost model is developed for the different arrangements and number of e-Gates.
- A FoM and lifecycle cost are calculated for all possible combinations of arrangements and number of e-Gates (e.g. using discrete event simulation and Monte Carlo simulation²²). Combinations failing to meet the security threshold or other equivalent criteria are automatically discarded at this point (i.e. only points in the Pareto frontier are considered).
- Dominant configurations providing the best FoM for any given lifecycle cost are drawn in a curve FoM vs. Lifecycle Cost. This is the cost-effectiveness Pareto efficiency frontier of the system.
- A point in the curve, and thus a specific arrangement and number of e-Gates, is chosen on the basis of available budget and comparison with manual checks.

The method described above can also be used with minor modifications to forecast the tipping point when an already operational implementation might need to be upgraded, and even to simulate the effect on service quality of possible modifications.

In addition, the planned deployment should take into account the anticipated use of the ABC system in the future. For example it is estimated that by 2016 all EU/EEA/CH passports will contain chips,²³ and so at that point it could be reasonably expected that all passport holders will be aware of the ABC system, with the vast majority being capable of using it. With this in mind the system SHOULD be designed in a modular fashion which will allow it to be expanded, and located in a way so that such expansion can be achieved with minimum of disruption and cost. A carefully designed system, which maximises the throughput capacity and minimises the processing time, will be able to support increased traveller volumes. The figure below illustrates a modular system.

²² Monte Carlo simulation is a computerized mathematical technique that allows an accounting for risk in quantitative analysis and decision making. Monte Carlo simulation performs risk analysis by building models of possible results by substituting a range of values— a probability distribution—for any factor that has inherent uncertainty. It then calculates results over and over, each time using a different set of random values from the probability functions. Monte Carlo simulation produces distributions of possible outcome values.

²³ Under Regulation (EC) No 2252/2004 of 13 December 2004, MSs were required to begin issuing e-Passports by August 2006. Assuming a maximum period of validity of passports of 10 years, the rollout of e-Passports could then be completed by 2016 at the latest (see COM (2008) 69 final, 13.02.2008.




Figure 8: Modular ABC system

3.6.5.2. Flexibility of configuration

The degree of flexibility is dependent on the configuration chosen for the ABC system. A description of the possible topologies is presented in section 3.6.1.

3.6.5.3. Physical relocation

As the lifetime of the system can span over five years it can be reasonably expected that the e-Gates will need to be relocated at some point during that time. A MS found that within 18 months the e-Gates at one of their sites needed to be moved in order to allow the arrivals area to be refurbished at considerable expense in both time and money. It is RECOMMENDED that the system is designed in such a way so as to allow it to be relocated at minimal expense and effort.

Full mobility MAY NOT necessarily be needed - one of the MSs has experimented with a mobile design but ultimately decided that they did not need this full functionality. Mobility can be achieved by designing a system that will connect wirelessly to the IT-infrastructure and one that can be deployed without extensive drilling or other building work. However, it should be noted that rules and regulations may require an electrical appliance to be firmly fixed in order to comply with the applicable safety requirements in place.

3.6.5.4. Reliability

This can be covered to some degree by the service levels that are in place with the supplier (detailed in section 3.5.5.2), but it is RECOMMENDED that systems have reliability "designed in", with a minimum of moving parts and integration of established and trusted components to reduce the number of failures. Some MSs have experienced some reliability issues early in their installation lifecycles whereas others have had few issues reported.

3.6.5.5. Fallback solution

A fallback solution SHOULD be in place in case the system fails. This is particularly relevant in the early stages of an installation, or if the design is untested. As the technology matures it is expected that the need for a full fallback solution will diminish, as suppliers will learn which factors contribute to good reliability.

Yet, it is anticipated that this trend will ultimately reverse if automation becomes the primary method of clearing travellers at the border control, because the traditional fallback response of deploying border guard officers instead will no longer be feasible as officers or manual control booths may not be available in sufficient numbers. In any event, the border management authority needs to develop a reliable fallback solution to guarantee that border checks continue to be conducted smoothly regardless of the system.

3.7. Personnel management and ABC systems

3.7.1. Roles and Tasks of Personnel

There are two main roles in the operation of an ABC system: the one of operator and that of assisting personnel. Other roles are also possible, although these two are the ones common to every ABC system in place at the time of writing.

3.7.1.1. Operator

The operator is responsible for the remote monitoring and control of the ABC system. The most important task of an operator is to bring the necessary human factor into the automated tasks. With unattended stand-alone lines it is impossible to reach an acceptable level of facilitation and border security.

An operator:

- Monitors the user interface of the application.
- Reacts upon any notification given by the application.
- Manages exceptions and makes decisions about them.
- Communicates with the assisting personnel for the handling of exceptions at the e-Gates.
- Monitors and profiles travellers queuing in the ABC line and using the e-Gates to look for suspicious behaviour in travellers. Note however that this is also among the responsibilities of assisting personnel (see below).
- Communicates with second line checks whenever their service is needed.

Operators do their job through the user interface of the control application located at the monitoring and control station. This SHOULD be positioned so as to allow the operator to monitor travellers at the ABC lines (e.g. in an elevated position or equipped with CCTV). When monitoring queuing travellers, the operator SHOULD evaluate the traveller flow in order to detect suspicious behaviour and to identify travellers who should be more closely checked. The evaluation or assessment method is typically based on traveller's actions and body language, i.e. non-verbal communication. The process to follow depends on the local implementation and integration of the ABC system with the border control procedures.

An operator MUST NOT leave his post when the e-Gates are active.²⁴ If human intervention is required at the e-Gates, the operator should first alert the assisting personnel to handle it (e.g. to assist a traveller in a mantrap).

In normal circumstances when the traveller flow is continuous without pauses, the maximum surveillance time for an operator SHOULD be no longer than 30 minutes. The operator and the assisting personnel MAY change their tasks at intervals of 20 - 30 minutes. If there are natural pauses in the traveller flow (e.g. because of flight schedules) or if the frequency of the traveller flow is moderate an operator MAY work for periods longer than 30 minutes.

²⁴ Human supervision constitutes a prerequisite to fulfil legal requirements under the Schengen Borders Code (see section 3.3 on operational requirements).

The operator and the assisting personnel MUST be linked with a communication system if they work separated from each other.

3.7.1.2. Assisting personnel

The assisting personnel are the border guard(s) whose tasks are to handle the exceptions that take place at the e-Gates, redirect travellers as needed, and assist travellers on specific situations. Assisting personnel work in close co-operation with an operator.

Assisting personnel may have the following tasks:

- Handles exceptions and assists the operator.
- Carries out short interviews in order to find out if it is necessary to redirect a traveller to a second line check.
- Makes traveller assessments and informs the operator. For instance, they profile travellers queuing in the ABC line and using the e-Gates, and look for suspicious behaviour among travellers.
- Escorts travellers to second line checks when needed.
- Conducts manual checks at the first line of border control if the ABC system fails.
- Informs and provides on the spot support to travellers (e.g. families, minors etc.).

Every operator MUST have assisting personnel available.

The location of the assisting personnel highly conditions the time they will spend in each of the above tasks. Placing the assisting personnel behind the e-Gates will make them focus mainly on handling exceptions and assisting the operator, whereas being located in front of the e-Gates will make them spend more time in assisting travellers and profiling.

3.7.1.3. Number of e-Gates supervised by an operator

During field tests it was observed that a single border guard can typically supervise from three to ten e-Gates. Those tests were carried out on inbound flow (travellers entering the territory of the MS operating the ABC system).

There are limitations as to how many e-Gates an operator can supervise in practice. Those limitations are due to the limited ability of human beings to concentrate on several things at same time. It is therefore important to assess how much attention the operator needs to devote to stay focused. The number of e-Gates that one operator can monitor is inversely proportional to the level of attention (and therefore energy) required for maintaining a good and thorough situational awareness.

There are some known aspects that condition the maximum number of e-Gates that can be reliably controlled by an operator. These are among others:

- The quality of face recognition and the amount of human intervention required.
- The frequency of the traveller flow and how crowded the system is.
- Whether the e-Gates are located at entry or exit checks.
- The profile of the traveller flow at the BCP, what is the combination of own nationals and other EU citizens, and how often operators have to react and channel travellers to manual first line or second line checks.
- The design of the user interface at the operation desk and how much information the operator has to process.
- The reliability of the system.
- The proficiency and training of border guard officers.

The above mentioned factors MUST be considered and analysed when deciding the number of e-Gates to be simultaneously supervised by an operator. With time, when the system has proved to be reliable and the operators have familiarised with it, this number may be adjusted.

Experience has shown that one operator should not monitor more than seven e-Gates on arrivals or more than ten on departures. The table below summarises the ratio of operator to e-Gates in a number of MSs with operational ABC systems. The average number of e-Gates per operator currently sits at five, so it could be argued that this has been established as being the most effective level at present. One MS has introduced a flexible approach whereby the operator manages less e-Gates at peak hours, but more at periods of low traffic. This allows the system to stay open and available without committing extensive numbers of operators.

The key factor in increasing the e-Gate to officer ratio is the amount of data sent to the operator. If this can be reduced, either by automating more steps of the process or by reducing some of the functionalities, then the officer will be able to handle more e-Gates.

Country	e-Gates per operator
Finland	5
France	3
Germany	4
Netherlands	6
Portugal	7
Spain	6
UK	5

The operator's interface SHOULD be designed in such a way that it can be easily split into two or more monitoring and control stations in order to quickly accommodate new operators into the task.

3.7.2. Training of Personnel

Training is an essential component of the successful implementation of an ABC system, and it is RECOMMENDED that a detailed analysis of training needs is carried out before the system goes live. Areas that SHOULD be considered are as follows:

Change management and internal marketing

Because of the likely impact that the introduction of an ABC system will have on operational staff, managers will need to be adept at managing change and direct the integration of the new border control process at their BCP. The staff will also need to be properly informed and educated on the system and its purpose, since a positive approach from all involved plays an important role in the success of the implementation. Pro-active change management to engage staff and manage their concerns has proven successful in reducing resistance to the introduction of the ABC implementation.

Operational training for the officers

The skills and personal aptitudes of officers vary a great deal and it is possible that some will not be immediately comfortable with the introduction of the new technology. Initial and follow-up training will be required so that officers can operate the system successfully and contribute to its enhancements.

Expert user training for a select number of officers

Expert users are those who are able to bridge the operational environment with the technical infrastructure. It is RECOMMENDED that the border management authority educate a sufficient number of expert users to assist in providing additional *ad hoc* training. These officers can also

be used to troubleshoot problems and diagnose faults, acting as a first line of defence against technical issues. MSs' experience indicates that introducing expert users early in the installation has effectively contributed to develop local expertise within the border management authority staff.

3.8. Handling of Exceptions

Border guards need detailed instructions on how to proceed when specific exceptional situations occur.

There MUST be a modus operandi handbook (e.g. ABC Handbook for Border Guards) providing detailed instructions on how to proceed with the various unwanted/unexpected situations that may present themselves at ABC e-Gates. Those measures SHALL be decided in advance and SHALL be exercised through practice by operating personnel. Provisions SHALL be made to ensure that all forms of unwanted/unexpected situations can be avoided or effectively neutralized. Chosen measures may vary at different BCPs depending on the infrastructure, the number of e-Gates, the frequency and the profile of the traveller flow.

The following section introduces a compilation of RECOMMENDED measures to deal with a set of commonly encountered situations involving exceptions. Specific instructions MUST be tailored according to the particularities of each implementation.

3.8.1. System malfunctioning

If there is a disruption in the normal operation of the system (e.g. power shutdown, communication outage, component failure, random errors), there are typically two possible ways forward: the first one is to open one or two e-Gates and perform manual checks at the supervision station, which is the default recommended option. If that is not possible, the e-Gates SHALL be closed and checks be carried out at the manual first line.

When establishing contractual agreements with suppliers or when developing the own service system, it is RECOMMENDED to define service quality agreements.

3.8.2. e-Gates out of service

If one or more e-Gates are out of service while the rest operate normally, there MUST be an option to physically close those e-Gates in order to prevent travellers from inadvertently trying to use them.

3.8.3. Tailgating

If two persons try to go through an e-Gate at the same time, they MUST be stopped, the reason for the behaviour clarified and the travellers processed accordingly.

3.8.4. Minors

Manual checks are RECOMMENDED for families with small or several children who are unlikely to be able to use the e-Gates independently or assisted. If minors (under 18 years) are allowed to use e-Gates, there SHOULD be information available on the procedures, e.g. on the minimum height required and on the fact that e-Gates must only be passed by one person at a time under all circumstances.

If a traveller enters an e-Gate with a child in his arms, they MUST be stopped and redirected for manual checks.

3.8.5. Travellers with disabilities

Currently ABC systems do not provide full access for all travellers with disabilities. This particularly applies to persons with limited mobility, such as wheelchair users, or those who are unable to stand unaided. In the MSs such travellers have priority to go through the manual border control. Yet it is RECOMMENDED that ABC systems are adapted to cater for them. For example e-Gates should be made wider or lower to enable wheelchair users to access the system.

3.8.6. Trespassing

The infrastructure at ABC lines and the surrounding site SHALL be such so as to prevent trespassing. If trespassing happens despite the measures in place, there MUST be a practised modus operandi to quickly react and catch the trespasser. Methods may vary at different BCPs from patrols to remotely controlled doors.

3.8.7. Non-EU citizens

The design of the e-Gate process MUST ensure that those travellers who are not allowed to use the e-Gate based on their nationality are rejected by the system and redirected to the appropriate manual control lanes.²⁵

3.8.8. e-Passport is wrongly placed into the reader

When a traveller places the e-Passport into the reader in the wrong way, information SHOULD be provided about the correct way to handle this transaction. Information can be provided through a system screen (see section 4.2.1 on instructions at the e-Gate), a voice command from the operator or through hand-to-hand guidance by the assisting personnel or by other customer service staff.

3.8.9. Non-cooperative behaviour at the e-Gate

Non-cooperative behaviour at the e-Gate may occur when e.g. a traveller moves too much during the face recognition stage, looks in the wrong direction or stands in the wrong place. In such situations, advice SHALL be given to the traveller on how to proceed. If this has no influence, the person SHALL be directed to manual first line checks.

3.8.10. Anomalies in chips

Some e-Passports may be rejected by e-Gates. This will happen for instance when these are not fully ICAO 9303 compliant genuine travel documents, also known as "defects". This is the case when the public key is missing, the certificates have expired or there are some other technical issues.²⁶

²⁵ As part of the Smart Borders package, the EC is planning to present a legislative initiative to establish an RTP which would allow certain groups of frequent travellers (i.e. business travellers, family members etc.) from third countries to enter the EU, subject to appropriate pre-screening, using simplified border checks at automated gates. It is foreseen that this could speed up border crossings for 4 to 5 million travellers per year (see COM(2011) 680 final).

²⁶ For further information, please refer to Frontex, "Discussion paper on Public Key Infrastructure (PKI) and operational challenges of certificate exchange/management at the borders, 14.06.2012.

If a chip is broken or it cannot be read for some other reason, a traveller SHOULD be redirected to a second line for more thorough checks on the travel document. Anomalies SHOULD be considered as a red flag indicating a risk situation.²⁷

3.8.11. Database hit

If a database hit occurs and requires intervention, the traveller SHALL be redirected to the second line check.

3.8.12. Failed biometric verification

In the case of a failed biometric verification the operator should compare the displayed images and decide how to proceed. As a general rule the traveller SHOULD be redirected to a second line check for identity verification.

3.8.13. Wrong or no security features on the biographical data page

The biographical data page SHALL be checked with visual light, UV light and IR light. The system MUST be configured to check for and detect irregularities in the security features. If a security feature is missing or some other hints suggest that the document may be false or forged, a traveller SHALL be redirected to a second line check.

3.9. Quality Control and Statistics

Part of the planning process concerning the set-up of an ABC system consists of defining what information needs to be retrieved from the system itself. Such information may comprise the operational data needed in form of statistics as required by the border management authority or by other stakeholders, and the technical data required for quality control. These data will also contribute to the continuing process of enhancing the Business Case discussed earlier and the cost-efficiency of the system.

The requirements for information retrieval must be defined together with other operational requirements as they have an impact on the technical implementation of the system. The specifications should define the categories of data to be saved and the basic data processing rules, i.e. where is the data saved, for what purposes, who has access to it, the retention time and what information is to be logged on the usage of the system. This information should be included in the technical documentation of the ABC system provided by the contractor after - or as part of - the tendering procedure, and it may be used later to fulfil the legal requirements applicable in relation to the provision of information on the processing of personal data.

For statistical purposes, it is RECOMMENDED to use a minimum amount of anonymous data, such as the nationality of the traveller, for each transaction. Storage of personal data identifying the traveller, including the passport number, SHOULD be avoided without proper justification.

²⁷ See Frontex, "Operational and Technical security of Electronic Passports, July 2011, section 2.5.4 on security issues. However, please note that according to Article 4 of Regulation (EC) No 2252/2004 of 13 December 2004 on standards for security features and biometrics in passports and travel documents issued by Member States, as amended by Regulation (EC) No 444/2009 of 28 May 2009, "the failure of the matching in itself shall not affect the validity of the passport or travel document for the purpose of the crossing of external borders."

Quality control is a process by which the quality of all factors involved in the operation and exploitation of the ABC system are measured. Quality of an ABC service as such, in more practical terms, is the perception of the degree to which it meets the expectations of travellers and the border management authority.

Quality control is important when assessing the performance of a given ABC system, as it helps identify potential problems in its operation. For the purposes of quality control and performance measurement, a variety of data may be needed, for instance the temporary storage of the facial images captured live during the verification process. The storage and usage of this kind of sensitive personal data should be very limited, and sufficient safeguards MUST be in place to protect the data. Other data can be collected to obtain key performance indicators, enabling the supplier and the border management authority to carry out comparative analysis.

The present BPG focus on the minimum recommended anonymous operational data to be collected for quality control and for the extraction of business statistics in ABC systems. ABC systems are subject to the same privacy and data protection requirements and legislation as applicable to any other system entailing the processing of personal data.

For more details on the quality control, refer to the BPTG, section 6.

4. TRAVELLER EXPERIENCE

The main goal of an ABC system should be the facilitation of cross-border traffic. The design of the system, and the provision of education and information to travellers are essential to ensure that they have a positive experience when using it.

ABC systems, as they currently stand, provide a similar service to travellers although there are a number of differences between implementations not only in appearance, but also in functionality and usage. This lack of universality makes the task of harmonizing the expectations and usability a difficult one. The novelty of such systems (while obviously decreasing with time) is another major challenge. Many eligible travellers will be unfamiliar with the relevant concepts and steps of the process, particularly since implementations tend to differ. In order to provide a successful traveller experience, attention must be devoted in particicular to:

- Creating awareness and educating travellers before their arrival to the e-Gate, and
- Ensuring that the ABC system provides a user-friendly service.

The following sections offer a number of recommendations, drawing on operational experience and surveys conducted by some MSs, to achieve the objectives outlined above. However, other approaches may be found to accomplish similar results.

4.1. Awareness and Education before the e-Gate

Delivering information before the traveller arrives to the e-Gate is challenging:

- Since it is given in advance, only a limited amount of information will be retained. Travellers may not remember detailed usage instructions for a long time.
- Such information does not have the visual support of the real system or of other users using the system; hence interpretation may vary significantly from one individual to another.

It is RECOMMENDED that any information given in advance be oriented towards creating awareness on the system and developing willingness to use it. The earlier this information is given, the simpler it has to be in order to be effectively retained.

4.1.1. Key messages to be transmitted

Making the traveller aware that an ABC system is available and can be used for their own benefit is critical to getting more travellers to leave the queue for the conventional manual control. Information provided in advance SHOULD convey the message that it is better to use ABC than to opt for manual border checks. Only if a considerable number of travellers use the system, the investment will be justified.

The process of providing education before the e-Gate can be usefully divided into the following categories:

- Understanding the BENEFITS that the system brings to users.
- Communicating that the system is EASY to use.
- Communicating that it is POSSIBLE to use an e-Gate at the port.
- Explaining who is ELIGIBLE to use the e-Gate.
- Describing HOW to use the e-Gate.

The latter category overlaps considerably with the aim of providing information on usage at the e-Gate, but can also differ, being aimed at different aspects of the process such as instructing travellers about what signage to look for in order to find the e-Gate, the queuing process and the preparations to make to use the system (e.g. have the e-Passport ready).

4.1.2. Delivery methods

The following methods have been used at the different ABC implementations to deliver these messages to the travellers:

- Signs ("airport" format)/logos.
- Videos.
- Human assistance (either ahead of the e-Gates or at the e-Gate).
- Leaflets.
- Posters/banners.
- Literature (a page in in-flight magazines).
- Audio announcements.

The locations in which this is done include:

- On aircraft.
- In waiting/transit areas (this could include lounges, walkways and baggage handling areas).

No formal assessment has been carried out yet on the effectiveness of the different methods used. Moreover, there is currently no uniform signage at ABC systems in operation in the EU, which will be detrimental to the public understanding of such systems.

It is RECOMMENDED that:

- A study be conducted to establish the most effective ABC awareness-raising methods.
- The target audience be carefully analyzed, and the best methods be chosen according to the specifics of this audience. It is also important to remark that the composition of this audience will vary in time and thus the methods of choice will also have to be modified accordingly.

Other public information methods exist which have not yet been tried by some or all MSs, and are worth considering. Examples include:

- An EU-wide awareness-raising campaign. This will become more cost-effective when ABC systems are extended to land BCPs, where opportunity for pre-border education is limited or non-existent.
- Videos on aircraft (and other vehicles).
- "Live" demonstrations by staff in appropriate areas.
- Literature provided at issuance of e-Passports.
- Online information.

4.1.3. Need for standard signs, instructions and logos

Signs and any other form of graphical display are very important. They are often the first contact that the traveller has with the system, and to a large extent may condition their willingness to use it.

MSs currently using or piloting ABC systems have tried several different types of signage but none has proven to be clearly more effective than the rest, probably because the concepts e-Passport and ABC are not widely known even among frequent travellers. One of the key challenges lies in developing a set of signs and standard terminology that can be understood by the majority of the travellers.²⁸ These have to be intuitive for travellers to assimilate them, uniform across MSs, and easily deployable.

In order to facilitate and harmonize the travellers' experience, common signage and instructions are instrumental. While the Schengen Borders Code and the Practical Handbook for Border Guards spell out the common signage to be used for manual checks at the EU external borders (for example to segregate lines for EU/EEA/CH citizens from those for TCN), no similar provisions currently exist for ABC.

In the absence of a common name for referring to the ABC system, the following name is RECOMMENDED in order to denote the existence of automated border control lines: **Self Service Passport Control**. The name of choice MAY be used in conjunction with a short brand "catchy" name for the service (e.g. No-Q in the Netherlands and EasyPASS in Germany).

In the absence of a common and unique logo depicting the system, the following logo is RECOMMENDED in order to denote the existence of ABC:²⁹

²⁸ At the time of writing, the UK is implemented the "FaceSymbol" Project, which aims at establishing a standard set of symbols for use by passengers on ABC systems based on facial recognition at UK ports of entry.

²⁹ Note however that the only official signs indicating lanes at border crossing points are those regulated in the Schengen Borders Code, Annex III.



Figure 9: Recommended ABC logo

4.2. Running a User Friendly Service at the e-Gate

Service excellence involves encouraging travellers to use the system, helping them understand that they are eligible, and facilitating a successful transaction. This section outlines a number of recommendations based on operational experience on how to make an ABC service as user friendly as possible.

These are broken down into six areas:

- 1. Instructions to travellers on the usage of the system.
- 2. Effectiveness of the information delivery methods.
- 3. Managing the traveller flow.
- 4. Learning by observation.
- 5. Travellers' interaction with the e-Gates.
- 6. Support to help travellers use the service.

4.2.1. Instructions at the e-Gate

Travellers' cooperation at the e-Gate is essential in order to ensure good performance of the system, a positive experience for all the users, and continuous and accrued use of the e-Gates in time. Clear instructions are thus paramount, and human behavioural factors should be taken into consideration when designing the control process and assessing the overall performance of the system.

Instructions SHOULD be carefully crafted according to the specifics of each implementation.

It has been consistently observed that the most challenging part of the process relates to the correct placing of the e-Passport by the traveller. The way this step shall be handled is easily misunderstood, and if the document is incorrectly placed then this would almost inevitably result in a failed transaction. Thus, this practical aspect MUST be prioritized when designing instructions at the e-Gate. Clear instructions with an animated display on the screen have proven helpful (see Figure 10 for an illustration).

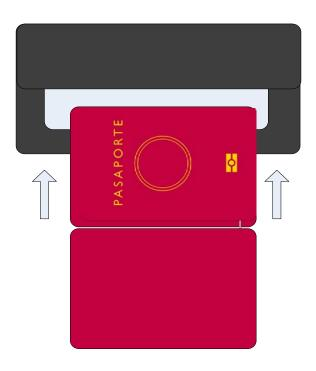


Figure 10: Graphic instruction - how to place the e-Passport

Another recurrent issue is that, during the face capture process, the user sometimes does not know when to stop looking at the camera. Thus, some feedback MUST be provided. Visual feedback is preferred to audible feedback as sounds from adjacent e-Gates may create confusion and increase the exception rate.

"Footprints" on the floor indicating where the traveller should stand in front of the camera may help the traveller to position themselves in the appropriate location for face capture. They may however be counterproductive, as some users concentrate on the footprints and look down instead of looking straight into the camera.

Regarding fingerprints, it has been observed that travellers sometimes have difficulties in placing the finger(s) in the way which is required for capturing images of the best possible quality. Thus, it is RECOMMENDED to provide visual and/or audio instructions indicating how the fingers should be positioned, as well as feedback in the event of bad quality capture. When instructions are provided in an audible form, the tone and volume SHOULD be regulated to avoid confusion with sounds from adjacent kiosks or e-Gates.

4.2.2. Effectiveness of delivery methods

There are a variety of delivery methods that can be used to show travellers how to interact with the e-Gates. These range from signage and info DVDs, to graphics displayed on the e-Gates themselves.

Signage on how to use the e-Gates must be clear and carefully placed for maximum impact. One solution is to provide a step-by-step series of images within the queuing zone allowing travellers to see the sequence of the e-Gate operation. Any video animations should be at or just above eye level and these should reflect the process in a clear and unambiguous way.

Signs SHOULD rely mainly on graphic images and include as few words as possible. While most ABC owners noted that simple graphics work best, it should be taken into account that some icons mean different things to different cultures. Complex sentences are not easily understood and SHOULD be avoided.

For instructions on how to use the system, still images and animations have proved to work better than video. The reason is that the viewer has more information to process when watching a video, and a ten second video simply adds an additional ten seconds to the transaction process, which is ineffective.

It has been concluded that information DVDs being shown around the e-Gate area often remain unnoticed and travellers do not seem to fully assimilate them. It is possible that these would become more effective once usage rises to the extent that travellers have to queue to use the e-Gates, as then they will be more likely to observe the info DVD whilst queuing.

Audio announcements in the arrivals hall are also considered no better than average in raising traveller awareness.

Leaflets have been used to raise awareness with some success. The challenge with leaflets lies in identifying the most appropriate area for distribution so that travellers are receptive to reading them.

4.2.3. Managing traveller flow

Traveller flow can greatly benefit if it can be assisted by trained personnel in order to have a smooth, uninterrupted flow avoiding unnecessary delays.

It is RECOMMENDED that officers or customer service personnel provide on the spot support for queuing users and help distribute the traffic among the different e-Gates. It has been observed that travellers tend to be more receptive when personnel in this role do not wear uniforms.

Travellers holding travel documents not recognized by the ABC system SHOULD be directed to manual border checks as early as possible. Some sites have clearly segregated areas for queuing for the e-Gates. This has been found to be effective as it enables travellers to see the e-Gates clearly.

Strategies used to encourage travellers to use the e-Gates have included the use of signs distributed along the queuing area, and having customer service personnel actively seeking eligible travellers from the manual border control queue. The queuing area SHOULD be designed according to the specific layout and available space of each implementation to enable travellers to choose the queues. In some implementations queues can cross each other. This allows for better usage of floor space, but during rush situations may lead to conflicts between queuing travellers.

4.2.4. Learning by observation

Queuing contributes to the learning process as non-experienced users can observe how other travellers interact with the system. This is an important aspect that needs to be considered when designing the queuing space at the e-Gates.

Within the first period after the installation, the system MAY be configured for the complete process to be slightly slower than strictly necessary in order to facilitate this "learning while queuing" process. The effectiveness of this measure will depend on a number of other factors like visibility, usability and previous understanding of the system.

The size of the screen SHOULD be large enough for the user to interact easily AND for the user queuing behind to observe the whole process.

There is some evidence that non-experienced users tend to use the e-Gates closer to their queuing line, that is, the specific e- Gates upon which the observation process took place, as this reduces the feeling of uncertainty. Experienced users, on the contrary, tend to use the e-Gates at the edges. As experienced users generate fewer exceptions and have a somewhat shorter processing time (e.g. the face capture process is faster if the traveller knows how to look properly into the camera) than inexperienced users, the e-Gates at the edges may exhibit more throughput and less exceptions than the ones closer to the queuing lines, despite being exactly the same ones in terms of hardware, software and configuration.

4.2.5. Traveller interaction with the e-Gates

The screens used to display the graphics vary in size, but generally a larger screen works more effectively, particularly if it is large enough to be observed by the travellers queuing to use the e-Gates. Screens SHOULD be tuned to be readable in all lightning conditions. If this is not the case, their effectiveness will be reduced.

Processes where the traveller simply goes forward rather than having to turn or alter course were considered to be most effective. It is RECOMMENDED that the design allows the traveller to move simply forward in a straight line, rather than having to turn or stop during the transaction process.

A camera mounted straight ahead has been observed to be more effective than one where a traveller has to turn their head 45 degrees or more. Where the e-Gates are offset to allow for this, travellers would benefit from an audio cue prompting them to exit the e-Gate area.

Audio cues, such as soft "pings" encouraging the travellers to move to the next stage of the process MAY be used. In the absence of other indication, some mechanical noise is RECOMMENDED to allow the traveller to realize that the e-Gate has actually opened. Whenever audio feedback is given, there SHOULD be acoustic isolation between e-Gates to prevent confusion or false feedback.

In one-step designs where all the transaction takes place inside the mantrap (i.e. e-Passport reading is not required to enter the mantrap), it is RECOMMENDED to give a "Have your passport ready" message in order to avoid that travellers look for their documents inside the mantrap. This can cause unwanted timeouts and frustration on travellers.

The design and the size of the e-Gates (width and length) SHOULD consider the usage of trolleys and other luggage (e.g. duty free bags). Trolley bags are not easily catered for, and even the e-Gate with the largest secure zone (measuring 90cm x 200cm) may have problems. This is because travellers handle their bags in different ways, and trailing bags can easily obstruct the doors closing, which slows down transaction times.

Unicity and tailgating prevention SHOULD be carefully designed. A number of methods exist to ensure that only the cleared traveller actually goes through the e-Gate. However, this is an area where research is ongoing.

4.2.6. Multiple languages

In general it is RECOMMENDED that the use of text in any instructions to travellers is as far as possible kept to a minimum. This is because travellers find it difficult to process information when presented in this way, particularly if they are unfamiliar with using an automated system.

Some countries outside the EU rely more heavily on the use of text, but this is often the result of the system purpose. For example in the Australian case, the ABC system (SmartGate) also performs a Customs function whereby travellers have to complete a number of declarations during the process.

It is RECOMMENDED that:

- The use of text is avoided as far as possible, with graphics and short animations being used instead (see section 4.2.2 on the effectiveness of delivery methods).
- Where text is used, messages are kept short, to a few simple recognisable words or phrases, e.g. "stop" or "thank you."
- If text is used, the language options available should be limited to that of the host country and English.

4.2.7. Human support at the e-Gate

All new sites installing ABC systems SHOULD include the use of customer service personnel or in some cases of assisting personnel, depending on the method chosen, to show travellers how to use the e-Gates, as this has proved highly effective in reducing the "fear factor" for first time users, and educating travellers more successfully than passive techniques such as signage. After the traveller has used the system once, it is generally not necessary to show its functioning again. This means that over time the need for staff members tasked with showing travellers how to use the e-Gates will be reduced. Such effect is likely to be reinforced by the installation of more ABC systems across Europe as the technology becomes more widespread.

Where human support at the e-Gate is provided, the relevant personnel SHOULD be wearing civilian clothing, as travellers find them less intimidating and more approachable (see section 4.2.3 on managing the traveller flow). Many of the operational sites use customer service personnel provided by the port operator.

In some instances operators have requested the installation of an intercom which would enable them to communicate directly with e-Gate users from the monitoring station. Yet, communications between the traveller at the e-Gate and the officers SHOULD be kept to a minimum in order to automate the process as much as possible and minimize the interactions between the traveller and the border guard, as these may slow down throughput. Intercoms may be installed to interact with the traveller under specific circumstances (e.g. "the door is open, please proceed"). If used, communications SHOULD be initiated by the officer, not the traveller unless there is an emergency. The preferred language options for verbal communication are the local language(s) and English.

4.3. User Friendly design of the e- Gate

4.3.1. System design

The ABC system SHOULD be designed so that it can be operated effectively by both border guards and travellers. Even if the system has been constructed so that process concerning verification and database checks are clear (see section 3.4 on functional requirements), the ability of travellers to use the system easily and effectively will have a critical impact on its levels of usage and on the volume of rejections yielded.

4.3.2. Attractiveness and safety

The system SHOULD be designed so that it is attractive to travellers - if it is too austere then traveller may find it intimidating and will be discouraged from approaching it for the first time. Consideration SHOULD thus be given to those factors which make the system more inviting, for example:

- There is some evidence that mantrap e-Gates are less inviting than single e-Gate or kiosk systems.
- Smoked or darkened glass has a similar effect and clear glass should be used if possible.

• Ideally human support at the e-Gate should be provided by personnel who are not in uniform (see section 4.2.7 on human support at the e-Gate).

Safety is also a necessary consideration and local legislation in this area MUST be observed when designing the system. In particular, trip hazards should be avoided, and any doors should be extensively pressure tested to ensure travellers are not hurt if they are caught in them. Doors should also have a fail-safe system so that uncontrolled closure on travellers is rendered impossible.

4.3.3. Ergonomics

Consideration SHOULD be given to traveller ergonomics as these will impact on usage and transaction times. For example:

- e-Passport readers should be at a height which makes them easy to reach by the majority of travellers (average elbow-height), and placed on the right hand side of the e-Gate.
- Any system should require the minimum essential number of physical interactions. This will reduce the number of times that a traveller has to swap hands with baggage. The system should take into account the prevalence of large trolley bags in travellers.
- If the system has a self-adjusting camera then its default height setting should be configurable so it can be later set to the average traveller height.
- Graphics should avoid using multiple colours or harsh contrasts to enable travellers with visual impairment to use the system easily.
- Minimum and maximum camera heights should be as wide as possible to enable more travellers to use the system.
- Enhancements such as blinking lights or soft tones to attract the attention of travellers at critical stages should also be considered.

4.4. Privacy and Data Protection

This document cannot make specific recommendations on how to comply with privacy legislation as this varies widely across MSs. However any introduction of an ABC system MUST be accompanied by consideration of the privacy and data protection legislation in the host country, as well as at the EU level -in particular under Directive 95/46/EC on the protection of individuals with regard to the processing of personal data and on the free movement of such data-

ANNEX 1: REFERENCES

Boeing: Current Market Outlook 2012-2031 - Long Term Market, 2012.

- European Commission: Communication from the Commission to the European Parliament and the Council: Smart borders - options and the way ahead, COM(2011) 680 final, 25 October 2011.
- European Commission: Communication of 13 February 2008 from the Commission to the European Parliament, the Council, the European Economic and Social Committee and the Committee of the Regions: Preparing the next steps in border management in the European Union, COM(2008) 69 final, 13 February 2008.
- European Commission: Recommendation establishing a common 'Practical Handbook for Border Guards (Schengen Handbook)' to be used by Member States' competent authorities when carrying out the border control of persons, C(2011) 3918 final, 20 June 2011.
- European Migration Network: Glossary [last accessed on 3 August 2012].
- European Council: The Stockholm Programme An open and secure Europe serving and protecting citizens, OJ C 115, 4 May 2010, pp. 1-38.
- European Union: Directive 95/46/EC of the European Parliament and of the Council of 24 October 1995 on the protection of individuals with regard to the processing of personal data and on the free movement of such data, OJ L 281, 23 November 1995, pp. 31- 50.
- European Union: Directive 2004/18/EC of the European Parliament and of the Council of 31 March 2004 on the coordination of procedures for the award of public works contracts, public supply contracts and public service contracts, OJ L 134, 30 April 2004, pp. 114-240.
- European Union: Directive 2004/38/EC of the European Parliament and of the Council of 29 April 2004 on the right of citizens of the Union and their family members to move and reside freely within the territory of the Member States amending Regulation (EEC) No 1612/68 and repealing Directives 64/221/EEC, 68/360/EEC, 72/194/EEC, 73/148/EEC, 75/34/EEC, 75/35/EEC, 90/364/EEC, 90/365/EEC and 93/96/EEC, OJ L 158, 30 April 2004, pp. 77-123.
- European Union: Regulation (EC) No 2252/2004 of 13 December 2004 on standards for security features and biometrics in passports and travel documents issued by Member States, OJ L 385, 29 December 2004, pp. 1-6.
- European Union: Regulation (EC) No 444/2009 of 28 May 2009 amending Regulation (EC) No 2252/2004 of 13 December 2004 on standards for security features and biometrics in passports and travel documents issued by Member States, OJ L 142, 6 June 2009, pp. 1-4.
- European Union: Regulation (EC) No 810/2009 of the European Parliament and of the Council of 13 July 2009 establishing a Community Code on Visas (Visa Code), OJ L 243 of 15 September 2009, pp. 1-58
- European Union: Regulation (EC) No. 562/2006 of the European Parliament and of the Council of 15 March 2006 establishing a Community Code on the rules governing the movement of persons across borders (Schengen Borders Code), OJ L 105, 13 April 2006, pp. 1-32 (consolidated version of April 2010).
- Federal Office from Information Security (BSI): Defect List: Technical Guideline TR-03129 PKIs for Machine Readable Travel Documents - Protocols for the Management of Certificates and CRLs, Version 1.10, 9 November 2009.

Eurostat, *Glossary* [last accessed on 20 August 2012].

- Frontex: <u>Best Practice Guidelines on the Design, Deployment and Operation of Automated</u> <u>Border Crossing Systems</u>, Version 1.1 March 2011.
- Frontex: Best Practice Technical Guidelines for Automated Border Control (ABC) Systems, Version 2, August 2012.
- Frontex: Discussion paper on Public Key Infrastructure (PKI) and operational challenges of certificate exchange/management at the borders, 14 June 2012.
- Frontex: Operational and Technical security of Electronic Passports, July 2011.
- IATA: Airport Development Reference Manual (ADRM), 9th edition, January 2004.
- ICAO: A Primer on the ICAO PKD Directory, White Paper, Version 1.5, 20 May 2009.
- ICAO: Doc 9303 Machine Readable Travel Documents, Third Edition, 2008.
- ICAO: Guidelines for Electronic Machine Readable Travel Documents and Traveller Facilitation, Version 1.0, 17 April 2008.
- ICAO: MRTD Glossary [last accessed on 3 August 2012].
- OECD: <u>Glossary of statistical terms</u> [last accessed on 18.01.2012]
- Oxford University Press: Oxford Dictionaries [last accessed on 3 August 2012].
- Royal Netherlands Marechaussee: Change Management & Man Machine Interface, Presentation in the 5th Workshop on Automated Border Crossing Systems based on Facial Recognition and Electronic passports, London, 31 March 2011.
- UK Home Office 'FaceSymbol' Project Design, development, testing and ISO adoption, Contribution to ISO/IEC JTC 1/SC 37 on Biometrics, 11 June 2012.

ANNEX 2: OPERATIONAL AND PLANNED ABC SYSTEMS IN THE EU/SCHENGEN AREA

OPER	OPERATIONAL		
MS	SYSTEM DESCRIPTION		
DE	System	EasyPASS	
	Go-live date	Started in August 2009 as pilot and since April 2010 has been operating as regular programme	
	Eligible travellers	EU/EEA/CH citizens who are over18 and who old an e-Passport or a German e-ID card	
	Location	Terminal 1 of Frankfurt/MainAirport; installation of four e-Gates and one monitoring and control station	
	Biometrics	Face	
	Configuration	Integrated two-step solution with two e-Gates	
	System owner	The system is owned by the German Federal Police	
	System operator	The system is operated by the German Federal Police	
	System supplier	L-1 identity solutions and Magnetic Autocontrol are the system providers. The integrator of EasyPASS is Secunet Security Networks AG. The e-Gate including the face capture unit is provided by L-1 Identity Solutions AG and Magnetic Autocontrol GmbH. The document reader and the belonging software for checking the optical security features are provided by Bundesdruckerei GmbH.	
		There was a public tender for the installation and maintenance contract. The system is cleaned by the airport facility management employees and maintained by the Federal Police technicians and the contractor.	
ES	System	ABC system	
	Go-live date	It was established as a pilot project in May 2010 and an evaluation of the system was completed in January 2011. Since then it has been operating as a regular programme.	
	Eligible travellers	EU/EEA/CH citizens who are over 18 and who old an e-Passport or a Spanish e-ID card	
	Location	Madrid-Barajas, Terminals 1 and 4. Barcelona-El Prat, Terminals 1 and 2.	

		An extension of the system to other Spanish airports is planned.
	.	
	Biometrics	Face and fingerprints
	Configuration	There are two different configurations in place:
		 Segregated two-step approach with one e-Gate in T1 MAD & T2 BCN
		2. One-step solution based on a mantrap in T4 MAD & T1 BCN
	System owner	Sub-Directorate of Security Information and Communication Systems, Ministry of Interior.
	System operator	National Police
	System supplier	Indra is ther primary contractor and integrator of the back-end solution of the ABC system. The e-Gates have been supplied by Gunnebo. Facial and fingerprint recognition technology is provided by Neurotechnology.
FI	System	ABC lines
	Go-live date	A trial at Helsinki-Vantaa Airport was launched on 8 July 2008. After a successful evaluation, the system went operational in 2009.
		The ABC system has also been in operation at Vaalimaa land BCP (at the border with Russia) since 9 December 2009.
	Eligible travellers	EU/EEA/CH citizens who hold an e-Passport.
	Location	The system is available at Helsinki-Vantaa Airport and Vaalimaa land BCP.
		There are now ten e-Gates at the airport for departing passengers in non-Shengen Terminal. Ten additional e-Gates are available for arriving travellers at the exit/transfer side in Terminal 2.
		Five e-Gates are located at Vaalimaa BCP.
	Biometrics	Face.
	Configuration	Two-step process with two e-Gates.
		At arrivals there are upgraded Vision-Box e-Gates where the standing mat is removed and the e-Passport reader is positioned directly in front of the traveller, which is considered more user-friendly. Changes for departing side e-Gates were introduced during autumn 2011.
		e-Gates are automated with supervision. There is one operator per five to ten e-Gates, depending on the volume of traveller flows.
	System owner	The system is owned by the Finnish Border Guard.

	System operator	The system is operated by the Finnish Border Guard.
	System supplier	The technology and maintenance provider is Vision-Box.
FR	System	PARAFE
	Go-live date	The project launched in 2007 and the system has been operational since December 2009.
	Eligible travellers	EU/EEA/CH citizens over 18 years old as well as Third Country Nationals who are family members of EU citizens. In order to use the system, travellers must hold an e-Passport and register in a specific police database. There are plans to support also French IDs.
	Location	The system is available at Orly and Paris-Charles-de-Gaulle Airports
	Biometrics	Fingerprints.
	Configuration	One-step process, mantrap solution.
	System owner	The system owner is the Border Police.
	System operator	The system operator is the Border Police.
	System supplier	The technology is provided by Morpho.
NL	System	No-Q
	Go-live date	The system went live on 27 March 2012.
	Eligible travellers	EU/EEA/CH citizens who are holders of an e-Passport. Minors (i.e. persons under18) are not allowed although they can go through the process and will then be referred to manual controls.
	Location	The system is available at Schipol International Airport - initially at arrivals (from the kick-off date) and at then also at departures. There are plans to install the system at transfers later on.
	Biometrics	Face
	Configuration	One-step solution

	System owner	Accenture owns the hardware and the ABC server. The Ministry of Interior owns the No-Q server, which decides on the input that is given by the ABC server, and the connections to other (background) databases.
	System operator	The system operator is the Dutch Royal Marechaussee
	Technology supplier	Accenture is the main integrator and the software developer. The hardware is supplied by Vision-Box.
NO	System	ePassport Gates
	Go-live date	The system went live in June 2012.
	Eligible travellers	
	Location	Arrivals at Oslo Gardermoen Airport (OSL). It is planed to extend it to the land border with Russia during the third or fourth quarter of 2012.
	Biometrics	Face.
	Configuration	Integrated two-step process with mantrap. The e-Passport is read before the traveller enters the mantrap and a facial image is captured once inside.
	System owner	The system is owned by the Norwegian Police Border Guard.
	System operator	The system is operated by the Norwegian Police Border Guard.
	Technology supplier	System integrator/technology provider: Gemalto/Vision-Box
РТ	System	RAPID
	Go-live date	The system started operating in 2007, first as a pilot and then as a permanent programme.
	Eligible travellers	EU/EEA/CH citizens over 18 years old who are holders of an e-Passport.
	Location	All international airports. Seaports installations have been discontinued
	Biometrics	Face

live

	Configuration	Integrated two-step solution with a double e-Gate
	System owner	The system owner is the Immigration and Border Service (SEF).
	System operator	The system is operated by the Immigration and Border Service (SEF).
	Technology supplier	y Vision-Box
UK	System	ePassport Gates
	Go-live date	The system went live in 2008.
	Eligible travellers	EU/EEA/CH citizens over 18 years old who are holders of an e-Passport.
	Location	The system is available at arrivals in the following airports: Bristol, Birmingham Terminals 1 and 2, Cardiff, East Midlands, Gatwick North, Gatwick South, Heathrow at all 4 terminals, Manchester Terminals 1 and 2. The total number of e-Gates which have been installed amounts to 15.
	Biometrics	Face
	Confirm method	There are different configurations in place:
	Configuration	 Double e-Gate (Manchester, Vision-Box) Single e-Gate (Stansted, Accenture) Virtual Second Entry Gate (Accenture, Heathrow)
		There is one UKBA operator and one referral officer for every three e-Gates.
	System owner	The system owner is the UK Border Agency (UKBA).
	System operator	The system is operated by the UKBA.
	Technology supplier	Fujitsu in partnership with Visionbox or Accenture depending on site.
PLA	NNED	
MS	DESCRIPTIO	N
AT	State of play	Pilot phase
	Planned go-	Pilot phase planned October 2012 until August 2013

	Location	Vienna International Airport, 1 Pilot System
	Biometrics	Face
	Configuration	Integrated two-step solution
	System owner	Since it is a Pilot Project, the system is owned by the technology supplier.
	System operator	The system is operated by the Austrian Federal Police in close cooperation with the project partners which are Vienna International Airport, Austrian Institute of Technology (AIT), and the technology supplier.
	Technology supplier	Gunnebo, ATOS
BE	State of play	Project launched on June 2011
	Planned go- live	2012
	Location	Brussels National Airport
	Biometrics	N/A
	Further information	Border management authority is working in close cooperation with the airport operator.
CZ	State of play	EasyGo system. In a pilot phase.
	Planned go- live	The installation was completed on 21 November 2011.
	Location	Prague-Ruzyne Airport (only one e-Gate initially)
	Biometrics	Face
	Further information	The configuration chosen is the one in use at Frankfurt (EasyPASS)
DK	State of play	Project launched in October 2011. Currently in the research phase
	Planned go- live	Go-live will take place in 2013 at the earliest
	Location	N/A
	Biometrics	N/A
	Further information	N/A
EE	State of play	The project was launched in January 2011 and the procurement process will start in 2012.
		1

	Planned go- live	2012
	Location	Tallinn Airport (two e-Gates at entry and two at exit, accompanied by three kiosks each).
	Biometrics	Face and fingerprints
	Further information	The target group are EU/EEA/CH citizens over15 years old who hold an e- Passport
HU	State of play	Currently in the planning phase
	Planned go- live	2013
	Location	Budapest international Airport
	Biometrics	Fingerprints
	Further information	The target group are EU citizens holding e-Passport, registered travellers and members of the crew of the National Airline Company.
LV	State of play	Pilot planned.
	Planned go- live	Mid-2014.
	Location	Riga International Airport (two e-Gates at the transit zone)
	Biometrics	Face
	Further information	The aim is to shorten connection times within a context of scarce resources. Provisionally a mantrap configuration has been chosen. The target group are EU citizens holding an e-Passport. The e-Gates should be switchable between entry and exit.
RO	State of play	Pre-acquisition phase.
	Planned go- live	End of 2011/first trimester of 2012.
	Location	International Airport Henri Coanda, Bucharest (1 e-Gate at entry and another at exit)
	Biometrics	N/A
	Further information	It will probably be configured as a mantrap. The "National Printing Office Company" will own the system, although its use will be transferred to the Romanian Border Police. The Romanian Border Police operate the system, in cooperation with the airport operator.

TT-30-12-750-EN-N ISBN 978-92-95033-57-3 doi:10.2819/26740



www.frontex.europa.eu Rondo ONZ 1, 00-124 Warsaw, Poland Tel. +48 22 205 95 00 Fax +48 22 205 95 01