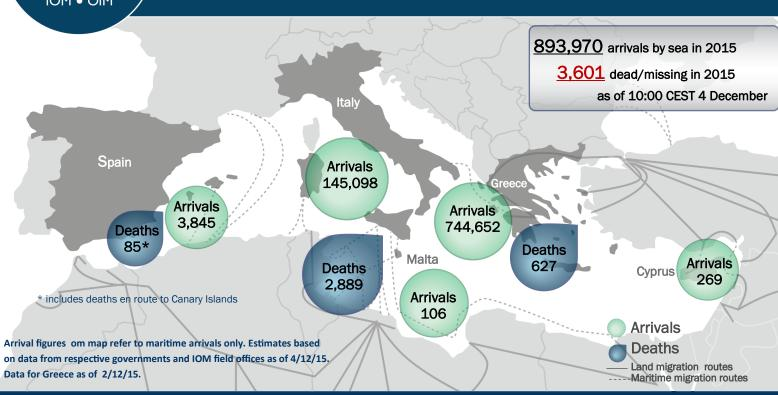
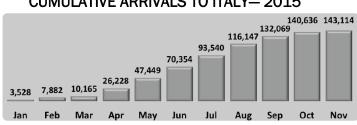


Mediterranean Update

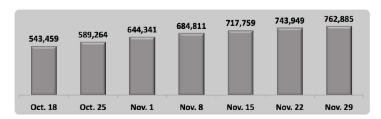
Migration Flows Europe: Arrivals and Fatalities



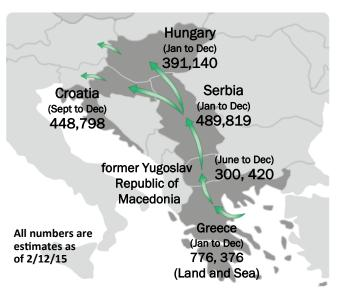
CUMULATIVE ARRIVALS TO ITALY—2015



CUMULATIVE ARRIVALS IN GREECE - six week period



ARRIVAL POINTS THROUGH EUROPE— 2015

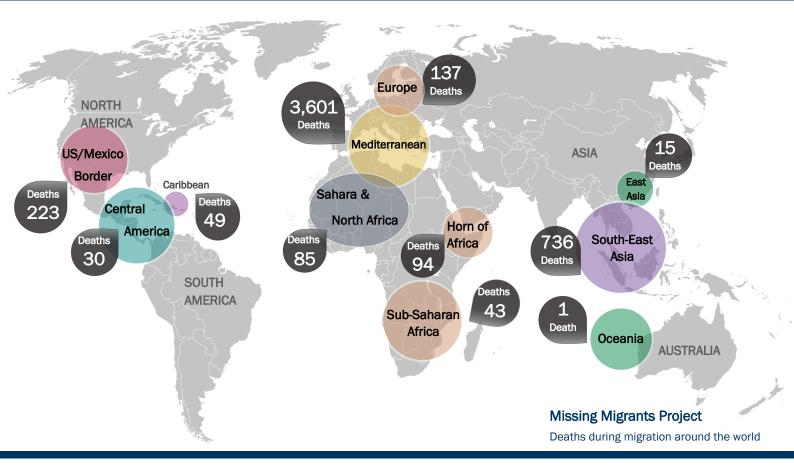


TOP FIVE COUNTRIES OF ORIGIN 2015

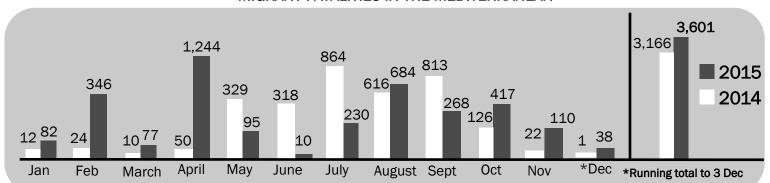
	lta	ly	Destina	ation	Greece		
Origin Country	Nigeria	37,796 19,576 11,020 8,692 7,232			Syria Afghanistan Iraq Pakistan Iran	388,130 142,301 44,349 17,881 10,286	

Data for Italy and Greece as of 31/10/15. Data for Greece includes land and sea arrivals. Italy and Greece receive 99% of arrivals in the Mediterranean. Nationalities listed represents approx. 87% of all sea arrivals as 31/10/15. This chart is updated monthly.

GLOBAL OVERVIEW: 5,014 MIGRANT DEATHS TO DATE IN 2015 (est.)



MIGRANT FATALITIES IN THE MEDITERRANEAN



Deaths between 1 Jan. to 3 Dec 2015

Regions	Deaths a	
Mediterranean	3,601	
South-East Asia	736	
US/Mexico Border	223	
Europe ^b	137	
Horn of Africa	94	
Sahara & North Africa	85	
Caribbean	49	
Sub-Saharan Africa	43	
Central America	30	
East Asia	15	
Oceania	1	

Missing Migrants Project

Missing Migrants Project is a global database tracking data on deceased and missing migrants along migratory routes worldwide.

Download a copy of Fatal Journeys: Tracking Lives Lost During Migration

Legend:

5,014

(a) Figures on deaths are all estimates and refer only to those deaths that are documented. Documented instances potentially depict only a small share of the actual number. Thus, this map represents a base minimum.

(b) Includes deaths in Central Europe, Southeastern Europe, and Western Europe.

All numbers are estimates based on data from respective governments and IOM field offices as 4/12/15.

Missing Migrants Project is a joint initiative of IOM's Global Migration Data Analysis Centre (GMDAC) and Media and Communications Division (MCD).

TOTAL